



ADNIC ABU DHABI NATIONAL INSURANCE COMPANY YOUR RELIABLE IN SURER

Welcome We believe that peace of mind is the key to a happier, more rewarding life. This is why we have spent nearly four decades ensuring that our products and services deliver the kind of quality you can trust at prices that are flexible to your needs. And that's what we believe earns us the title of "Your Reliable Insurer".





His Highness
Sheikh Khalifa Bin Zayed Al Nahyan
President of the United Arab Emirates and Ruler of Abu Dhabi



His Highness
Lt. General Sheikh Mohammed Bin Zayed Al Nahyan
Crown Prince of Abu Dhabi and Deputy Supreme Commander
of the UAE Armed Forces

Table of Contents

)1	ADNIC Offices
)3	Board of Directors
05	Chairman's Message
)7	Chief Executive Officer's Message
)9	Our Corporate Team
11	About Us
13	Our Vision, Our Mission
15	Our Core Values
18	Our Strategic Pillars
20	Our Global Recognition

21	Our Expanding Partnerships
23	Our Corporate Governance
27	Our Corporate Commitment to the Community
30	Our Financial Strength
31	Financial Report
85	Our Locations

ADNIC Offices Western Region **Head Office Satellite Offices**

ADNC BOARD OF DIRECTORS



SHEIKH MOHAMMED BIN SAIF AL-NEHAYAN Vice Chairman



SHEIKH THEYAB BIN TAHNOON AL-NEHAYAN Member



H.E. AHMED ALI AL-SAYEGH Member



H.E. SULTAN RASHID AL-DHAHERI **Member**



MR. GHANEM ALI HAMOODA AL-DHAHERI **Member**



MR. MOHAMMED ABDULAZEEZ AL-MEHAIRI **Member**



MR. KHALIFA SULTAN AHMED AL-SUWAIDI **Member**



MR. ABDULLA KHALAF AL-OTAIBA **Member**

Chairman's Message

For the year ended 31 December 2011

On behalf of the Board of Directors of Abu Dhabi National Insurance Company (ADNIC), we are pleased to present our Thirty Ninth audited Directors' Report and Consolidated Financial Statements for the year ended 31 December 2011.

The United Arab Emirates celebrated its 40th anniversary on December 2, 2011 commemorating the glorious evolution that our nation has enjoyed since its founding. The history of ADNIC has many parallels to the success that the financial services sector has realized over the decades in the UAE. ADNIC is also preparing for the celebration of its 40th anniversary since it has been established in 1972 by an Ameri Decree by His Highness the late Sheikh Zayed Bin Sultan Al Nahyan, as the first national insurance company to be established in the Emirate of Abu Dhabi. ADNIC's evolution into a leading regional insurer embodies many of the socio-economic traits of the nation – stability, modernization, diversity, sustainability, and reliability.

ADNIC will remain a leader in ensuring that these traits are at the core of our business operating principles. Specifically, we remain confident that the emphasis on reliability will remain fundamental as we provide essential risk protection products and services to our nation, regardless of the economic environment.

We also remain supportive of the UAE's government initiatives to enhance corporate governance, social responsibility, capital adequacy and solvency, while encouraging UAE Nationals to be part of the financial services sector. Recent UAE regulations offer all insurance stakeholders a more robust regulatory framework to work within, in line with leading global practices.

The Board of Directors express on behalf of the shareholders and management of ADNIC its sincere appreciation and utmost gratitude to His Highness Sheikh Khalifa Bin Zayed Al Nahyan, the President of the United Arab Emirates and Ruler of Abu Dhabi, and to His Highness, Crown Prince Sheikh Mohammad Bin Zayed Al Nahyan for their continued support and outstanding encouragement extended to ADNIC and the business community at large.

We are very pleased with the balanced transformation occurring in one of the oldest financial services companies in the nation. We are confident that the perpetual excellence approach undertaken by the management and staff of our company will ensure long-term success, stability and a sustainable ADNIC to continually serve the nation.

The Board of Directors of ADNIC would like to extend a note of appreciation to the UAE regulatory bodies, shareholders, clients, and business partners for their continued confidence and support, and to the Company's management and staff for ensuring that ADNIC remains "Your Reliable Insurer".



Chairman of the Board of Directors



For the year ended 31 December 2011

Introduction

Abu Dhabi National Insurance Company PSC (ADNIC) has a proud heritage of profitable growth and it is our privilege to honor this heritage consistently once again in 2011. We attribute this financial success to our expanded focus on prudent underwriting risk selection, equitable claims management, and consistent customer service. This strong financial performance reflects and correlates with the resilience and innovation demonstrated by the United Arab Emirates where we serve. As such, ADNIC has continued to maintain its strong leadership and brand reputation as 'Your Reliable Insurer'.

Operating Environment

The operating environment in ADNIC has greatly improved. We have an abiding commitment to preserve

the strong relationship with our customers, brokers, business partners and UAE regulatory authorities.

The year 2011 was marked by continuous improvements on the UAE economic front and notably increased industry capacity utilization. The UAE government, particularly the UAE Insurance Authority continues to improve the regulation of our market while ensuring the protection of the consumer remains paramount. The continued stability within the economic and political environment supported ADNIC's aspiration to grow profitably in term. ADNIC not only preserved but also grew its assets and, as such, its overall shareholder value.

Financial Highlights

Gross Written Premium – ADNIC reported impressive results from its core insurance business operations for the year 2011 by achieving 17% growth in gross written premium amounting to AED

2,066 million versus AED 1,770 million in 2010. We are pleased with this strong sustainable growth and will continue to invest more on expanding our product suite and distribution channels to meet the needs of the consumer and Small-to-Medium sized customers.

Risk Appetite – The overall premium retention ratio has increased up to 55% during 2011 compared to 41% during 2010. This increase reflects the Company's strategy for enhancing its prudent risk appetite by utilizing the reinsurance treaty capacity to optimum level while demonstrating confidence in our underwriting expertise.

Net Underwriting Income – The net underwriting income achieved by the Company increased to AED 275 million during 2011 versus AED 222 million during 2010. This remarkable growth of 24% in income was realized primarily due to ADNIC's strategy to increase risk retention, cross-sell our products to profitable customers, adjust our pricing prudently.

Net Technical Profit – As one of the key performance indicators for 2011, the net technical profit increased by 33% to AED 101 million compared to AED 76 million for 2010. This impressive growth has been positively impacted by the roll-out of our integrated distribution strategy coupled with our persistent emphasis on prudent underwriting and claims management.

Net Profit – ADNIC achieved a net profit of AED 158 million during 2011 compared to AED 142 million during 2010. This 11% growth in net profit demonstrates management's commitment to ensure that the Company remains profitable and to meet our shareholders expectation.

Corporate Social Responsibility

In 2011, ADNIC strengthened its commitment to the UAE community by sponsoring the first Annual ADNIC YAS Run 2011. This event was held in November 2011 at the iconic Yas Marina Circuit and consisted of running and family events where the sponsors and thousands of participants and spectators made charitable donations to help heart disease patients in the nation, while enjoying a competitive athletic run on the Formula 1 track.

Strategic Priorities

In the preceding years, one of ADNIC's major strategic priorities was meeting the international financial reporting standards and the regulatory requirements. This objective is being achieved in line with the UAE regulations.

In terms of modernization and expansion, ADNIC inaugurated its relocated branch in Deira Dubai in January 30, 2012 to Al Maktoum Street. With this new branch, ADNIC aims to better serve its evergrowing customer base to enhance its sales and customer service in Dubai. Modernization and Expansion will garner additional momentum as we will witness the introduction of more technology across ADNIC's growing network of offices.

Appreciation

ADNIC Board members worked hard and guided the Executive Management in setting up very clear strategic priorities to achieve our goals. I would like to thank them sincerely for their support and guidance during the year.

To all management and team members, your dedication and unrelenting focus on ADNIC's common corporate goals was evident as reflected in the impressive financial and operational results reported herein.

Walid A. Sidani
Chief Executive Officer

Our Corporate Team



From left to right

Samir Abdul Ahad, Deputy Chief Executive Officer – Marine & Aviation Sector – Underwriting & Claims Ahmad Idris, Deputy Chief Executive Officer - Non-Marine Sector - Underwriting & Claims



From left to right

Raed Haddadin, Chief Legal & Compliance Officer Saurabh Saran, Chief Services Officer Shaikh Ahmed, Chief Distribution Officer Alaa Fares, Chief Finance Officer Abdulla Al Nuaimi, Chief Corporate Marketing & Communications Officer

Benjamin Graham, Chief Risk Officer Jalal Al Khaled, Chief Human Resources Officer Hussein Samara, Chief Information Officer



From left to right

Suresh Gunathilaka, Dubai (Shaikh Zayed Road) Branch Manager Farouk Abdul Kader, Dubai & Northern Emirates Executive Manager Rizwan Munir, Sharjah Branch Manager Bassam Jbeili, Al Ain Branch Manager



Front - From left to right

Lazhar Charfeddine, Chief Reinsurance Officer

Islam Siddique, Chief Claims Officer – Marine, Aviation, & Offshore Energy Claims Division

Hema Padmanabhan, Deputy Chief Underwriting Officer - Engineering & Construction Department

Azmi Abu Ramadan, Deputy Chief Financial Officer – Accounts Payable, General Accounting, and Statutory Reporting Department

Mazen Allabadi, Chief Claims Officer – Non-Marine Claims Division

Jugal Madaan, Deputy Chief Underwriting Officer – Property & Onshore **Energy Department**

Adrian Alexander, Deputy Chief Claims Officer - Property, Onshore Energy, & Financial Lines Department

Back - From left to right

Srinivasan Vaidyanathan, Deputy Chief Underwriting Officer – Liabilities & Financial Lines Department

Mohanan Painatt, Chief Underwriting Officer – Marine, Aviation, & Offshore

Sai Subramanian, Senior Manager – Project Management Office

Attada Venkata Murthy, Deputy Chief Claims Officer - Casualty, Life & **Engineering Department**

Hammad Khan, Deputy Chief Financial Officer – Investment, Performance Management, and Accounts Receivable Department

K.E. Thomas, Deputy Chief Claims Officer – Marine, Aviation, & Offshore Energy Claims Division

Manish Misra, Deputy Chief Human Resources Officer

Not in picture

Tariq Zietoun, Chief Underwriting Officer – Non Marine Division – Property, Onshore Energy, Medical, Life & Motor

About Us

Abu Dhabi National Insurance Company (ADNIC), a public shareholding company incorporated in Abu Dhabi - the United Arab Emirates in 1972, is a composite insurance company offering all lines of insurance.

Since its inception, ADNIC has endeavored to be the leading and prominent provider of quality and affordable insurance products and services in the United Arab Emirates, as well as a leading provider of risk underwriting solutions across the Middle East and North Africa (MENA) region. Today, ADNIC has established itself to be known for being Your Reliable Insurer.

With the Company's existence for several years in the market, ADNIC has witnessed continuous, unabated growth in all insurance segments with strong financial results and balance sheet that consistently ranks us as one of the best in the industry. Our strong financial backbone – supported by strong reinsurance protection – enables us to keep our short-term and long-term commitments to our clients and partners. Moreover, with our team of experienced insurance professionals, the sophisticated needs of our diverse clients are continuously satisfied.

While ADNIC consistently delivers outstanding results, its dedicated product development committee is responsible for creating new and innovative products. Driven by continuous investment in innovative technology and market intelligence, ADNIC develops products that are customized to its clients' needs.

We've come a long way and we're just getting started















Our Global Recognition

Receiving global awards and recognitions is yet another acknowledgement of ADNIC's stability, evolution, and high standards. Each year ADNIC proves its financial strength and stability receiving global recognitions from prestigious entities such as Standard & Poor's (S&P), A.M. Best and the World Finance Magazine, in addition to other prestigious entities.

Our Financial Standing

Standard & Poor's

Reaffirmed as "A-" rating of strong with a Positive outlook

A.M. Best

Reaffirmed as A (Excellent) with a Stable outlook

International Awards

The World Finance Insurance Awards

- Middle East Insurance Company of the Year 2009
- Middle East Insurance Company of the Year 2010
- Middle East Insurance Company of the Year 2011

Middle East Insurance Forum (MEIF)

2011 MEIF – Insurance Company of the Year awarded by Central Bank of Bahrain

INSUREX – Achievement of the Year

Achievement of the Year 2011 – Team ADNIC awarded by Policy Magazine



Corporate Governance

ADNIC acknowledges its responsibilities to Audit Committee its shareholders, employees, partners, and customers in the UAE. ADNIC also believes that good corporate governance helps to achieve management commitment to delivering value to shareholders through the setting of and achieving, appropriate strategic business objectives. As being agreed across the UAE and GCC, good governance provides an appropriate framework for the Board, its committees, and the leadership of ADNIC to proactively and efficiently represent the interests of the Company.

ADNIC maintains high levels of transparency and accountability throughout its management practices. We believe we have this sacred responsibility to our shareholders and the community collectively. To this end, ADNIC implements and monitors its business objectives and strategies, and procedures that comply with its legal and ethical responsibilities. This is how we embed good corporate governance principles and practices into the way we work.

The Board has established three permanent Board-Level Committees to assist in executing its functions, bestowed them with powers, and entrusted them with responsibilities to implement resolutions of the Board:

The Audit Committee is an essential component of ADNIC's governance structure and critical aspect of a strong and credible internal controls and internal audit functions. The Audit Committee assists the Board in fulfilling its responsibilities to provide oversight with respect to the following:

- The integrity of ADNIC's financial statements and other financial information provided to ADNIC's stakeholders and others
- ADNIC's internal control over financial reporting, the independence, engagement, remuneration and performance of ADNIC's independent auditors
- The performance and effectiveness of ADNIC's internal audit process
- Compliance with regulatory requirements including internal policies and procedures and other corporate governance activities including executive officers with ADNIC's Code of Conduct
- Effectiveness and efficiency of the internal control systems and risk management

The Audit Committee provides a focal point for free and open communications among ADNIC's independent directors, management, internal control and independent auditors. The Audit Committee has the specific powers, authority, duties and responsibilities set forth in its written charter and as may otherwise be delegated and/or assigned to it from time to time by the Board.

The Audit Committee comprises the following members:

Sheikh Dheyab Bin Tahnoun AL Nahyan Chairman

Khalifa Sultan Ahmed El Suwaidi

Omar Liagat

Member

Member Saifeldin Bayoumi

Committee Secretary

Compensation & Nomination Committee

The Compensation and Nomination Committee monitors the independency of the Independent Board Members. It also prepares the Remunerations and Incentives Policies and the Human Resources Policies in order to recruit and maintain qualified staff and to supervise their suitability. Moreover, the Committee develops and implements the plans and initiatives for employing UAE Nationals and for providing best service to the Company's Clients through Strategic Planning.

The Compensation & Nomination Committee comprises the following members:

Sheikh Mohammed Bin Saif Al Nahyan Chairman

HE Ahmed Ali Sayegh

Member

Mohammed abdul Aziz Rubaiya Al Muhairy Member

Abdulla Bin Khalaf Al Otaiba

Member

Investment Committee

The Investment Committee assists the Board of Directors in supervising, monitoring and evaluating the Company's investments. The Investment Committee performs its duties efficiently and in the best interest of the Company's Shareholders.

The Investment Committee comprises the following members:

HE Khalifa Mohammed Al Kindi Chairman

HE Sultan Bin Rashid Al Dhaheri Member

Abdulla Bin Khalaf Al Otaiba

Member

David Beau

Member

Walid Sidani

Member

Hammad Khan

Member

Esmat Taha

Committee Secretary

ADNIC has also established three permanent Executive-Level Committees to assist in the execution of its functions; thus, we bestowed them with powers and entrusted them with responsibilities to assist ADNIC in making informed decisions and achieve its strategic objectives.

Risk Management Committee

The Risk Management Committee (RMC) has been established to assist the Executive Management of ADNIC in taking knowledgeable and prudent decisions when it comes to "Risk" and in fulfilling the duties of the Chief Executive Officer in respect of the Company's Corporate Governance. The Risk Management Committee is responsible for addressing certain issues related to Risk Management, Fraud Detection, and Business Continuity.

The Risk Management Committee has been authorized to perform the following:

- Develop a regulatory culture, which is aware of risks and its management effectively
- Engender an enterprise wide approach to risk management that provides a comprehensive and appropriately tailored response to all identified risks across the comprehensive and appropriately tailored response to all identified risks across the insurance cycle and related activities

- Provide assurance that Risk Management is an integral part of a successful operation of ADNIC in the achievement of its Strategic Objectives
- The Risk Management Committee consists of Key Employees from the Executive Management and from various departments within the Company, who have knowledge and experience in Insurance and Risk Management. The Risk Management Committee is Chaired by the Chief Executive Officer and administrated by the Risk Management Department

ADNICity Life Committee

ADNIC's workplace is characterized by continuous change and growing diversity. Employees' satisfaction and success depends on the capacity to mange this change and to participate within this diversity, thus work-life balance arrangements are an important element in meeting this challenge.

ADNICity Life Committee is an approach to employee relations that recognizes business as well as the social and personal benefits of balancing work with other dimensions of life, plus having initiatives to launch various social and health awareness programs to ensure that ADNIC is the best choice for the employee.

ADNIC has (14) volunteers of its employees from different backgrounds, skill, and capabilities derived from various departments. They are always ready and have the ability to listen to ADNIC employees anytime, anywhere.

ADNIC Product Innovation Committee

ADNIC Product Innovation Committee (APIC) provides a formal forum comprising a cross section of ADNIC professionals who are tasked with accomplishing the following key functions:

Exploring and proposing new insurance products to be developed.

Gathering market intelligence on competitive products and trends.

Analyzing and proposing new enhancements, tools and special offering for existing products of the Company.

The Committee consists of cross functional members from all the relevant departments within the Company. The Committee is Chaired by the Chief Distribution Officer.

Our belief in transparency and our drive for continuous improvement in corporate governance has empowered the Company to produce a Corporate Governance report that was published for the year 2011.

Our Corporate Commitment to the Community

Our corporate philosophy embraces a commitment to improving the quality of life in the community. At ADNIC, we always seek to play a vital role as a major employer and significant contributor to local charities.

During 2011, we contributed and participated in several community events across the UAE through lending our support, facilities and staff.

- ADNIC YAS RUN
- Somalia Relief Donation
- Walk For Hope Walkathon Breast Cancer Awarness
- Philippines Relief Donation
- Annual Terry Fox Run Against Cancer
- Handicapped Guardian's Association



ADNIC YAS RUN



Somalia Relief Donation



Annual Terry Fox Run Against Cancer



Handicapped Guardian's Association

Balancing Work and Social Life

ADNIC recognizes the importance of balancing work with social life activities. Therefore, we have established a committee, ADNICity Life Committee, which seeks to balance our employees' work and social life by engaging them and their families in social activities.

ADNICity Life Committee is an approach to employee relations that helps us in our continuous effort to be the Employer of Choice in the insurance industry.

- Annual Family Day
- Annual Ramadan Iftar
- ADNIC Health Day
- ADNIC Football Team
- ADNIC Cricket Team



Annual Family Day



Annual Ramadan Ifta



ADNIC Health Day



ADNIC Football Team

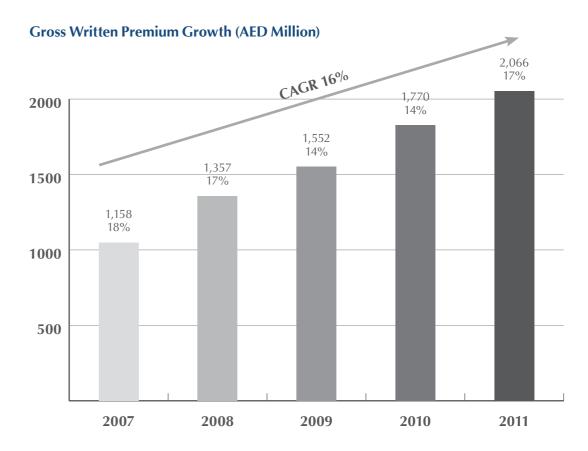


Cricket Team

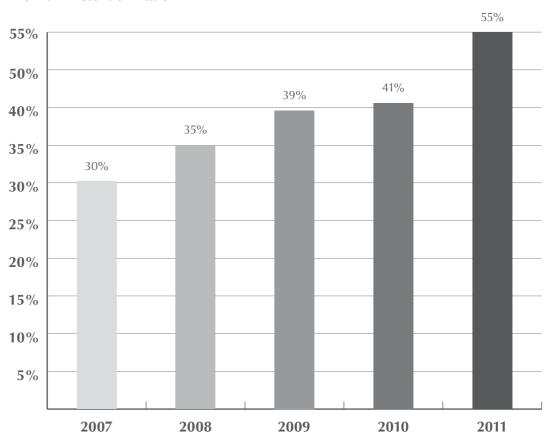


Financial Report Looking out for ways to serve better



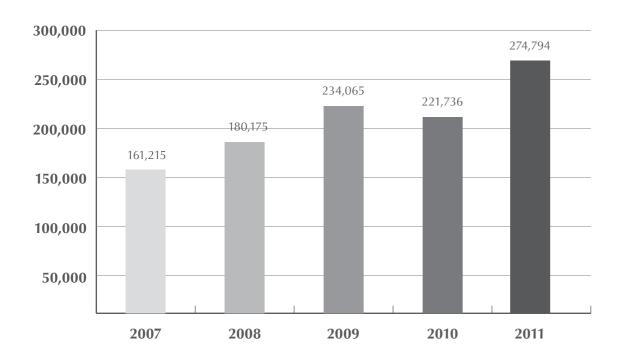


Premium Retention Ratio

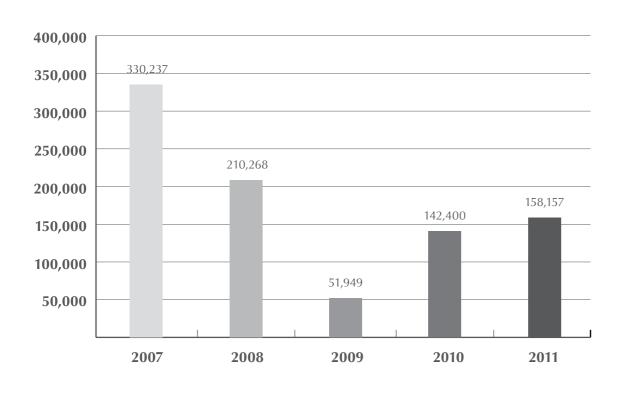


FINANCIAL REPOR

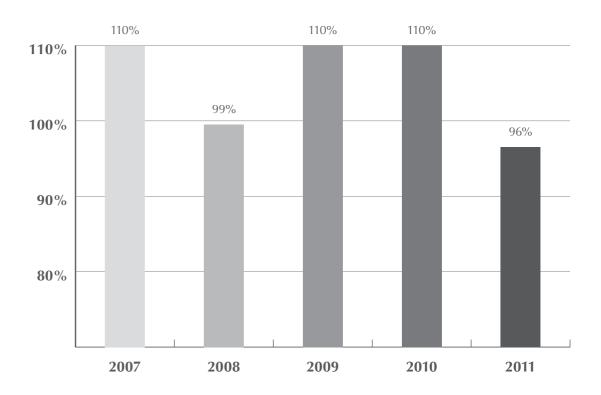
Net Underwriting Income (AED '000s)



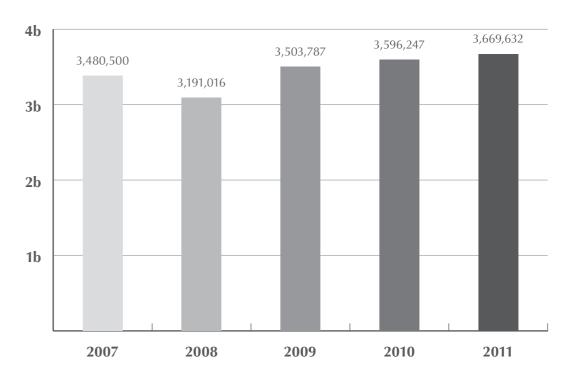
Net Profit (AED '000s)



Liquidity Position (Gross Basis)

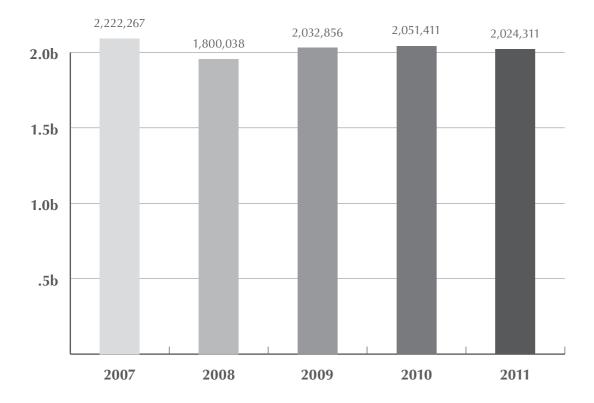


Total Assets (AED '000s)

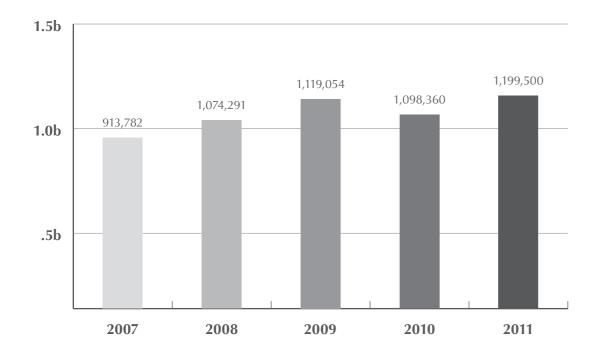




Total Equity (AED '000s)



Gross Technical Reserves (AED '000s)



35

Business Report

For the year ended 31 December 2011

Overall viev

- The gross premium for all branches of insurance increased to AED 2,065,841 thousand for this year against AED 1,770,197 thousand for 2010
- The total paid claims for all branches of insurance amounted to AED 914,845 thousand for this year from AED 838,171 thousand for 2010
- The provision for unexpired risks on retained premiums amounted to AED 482,007 thousand for this year from AED 292,969 thousand for 2010
- The total general and administrative expenses amounted to AED 174,205 thousand for this year from AED 145,966 thousand for 2010
- The net investment, finance and other income amounted to AED 57,568 thousand for this year from AED 66,630 thousand for 2010
- The net profit achieved by the Company increased to AED 158,157 thousand for this year against AED 142,400 thousand for 2010
- The total assets of the Company increased to AED 3,669,632 thousand for this year against AED 3,596,247 thousand for 2010

After this brief presentation, we give hereafter a more detailed review of the operations in various insurance branches.

Non-marine insurance

- The gross premium increased to AED 1,610,760 thousand for this year against AED 1,315,372 thousand for 2010
- The net claims incurred amounted to AED 685,046 thousand for this year from AED 477,574 thousand for 2010
- The provision for unexpired risks on retained premiums amounted to AED 453,018 thousand for this year from AED 281,298 thousand for 2010
- The department achieved a net underwriting income of AED 207,034 thousand for this year against AED 181,950 thousand for 2010

Marine insurance

- The gross premium increased to AED 455,081 thousand for this year from AED 454,825 thousand for 2010
- The net claims incurred amounted to AED 7,646 thousand for this year from AED 18,395 thousand for 2010
- The provision for unexpired risks on retained premiums amounted to AED 28,989 thousand for this year from AED 11,671 thousand for 2010
- The department achieved a net underwriting income of AED 67,760 thousand for this year against AED 39,786 thousand for 2010





Proposals to Shareholders

for the year ended 31 December 2011

The Board of Directors, after the review of the Group's operations during the year 2011, proposes the following to the shareholders for their approval:

Ordinary general assembly

- 1) To approve the Board of Directors' and Business reports about the Group's operation and its financial position and to approve auditor's report for the year ended 31 December 2011.
- 2) To approve the Directors' report and consolidated financial statements for the year ended 31 December 2011.
- 3) To approve the Board of Directors' proposal to appropriate retained profit which amounted to AED 298,707 thousand including the opening retained earnings as follows:

		AED'000
•	The proposed cash dividends to the shareholders being 35% of the nominal value per share	131,250
•	Proposed Board of Directors' remuneration	5,800
•	Retained earnings carried forward	161,657
To	tal	298,707

- 4) To relieve the Directors and the External Auditor from responsibilities for action in performing their duties during the financial year ended 31 December 2011.
- 5) To appoint the External Auditor for 2012 and to define the audit fees.

Note: The above proposals to shareholders were subsequently approved during the Ordinary general assembly meeting held on 10th April 2012.

Independent Auditors' Report



The Shareholders Abu Dhabi National Insurance Company PSC

Report on the consolidated financial statements

We have audited the accompanying consolidated financial statements of Abu Dhabi National Insurance Company PSC (the "Company") and its subsidiaries (together referred to as the "Group"), which comprise the consolidated statement of financial position as at 31 December 2011, and the consolidated statements of comprehensive income (comprising statement of comprehensive income and a separate income statement), changes in equity and cash flows for the year then ended, and notes, comprising a summary of significant accounting policies and other explanatory information.

Management's responsibility for the consolidated financial statements

The management is responsible for the preparation and fair presentation of these consolidated financial statements in accordance with International Financial Reporting Standards, and for such internal control as management determines is necessary to enable the preparation of consolidated financial statements that are free from material misstatement, whether due to fraud or error.

Auditors' responsibility

Our responsibility is to express an opinion on these consolidated financial statements based on our audit. We conducted our audit in accordance with International Standards on Auditing. Those standards require that we comply with relevant ethical requirements and plan and perform the audit to obtain reasonable assurance about whether the consolidated financial statements are free of material misstatement.

An audit involves performing procedures to obtain audit evidence about the amounts and disclosures in the consolidated financial statements. The procedures selected depend on our judgment, including the assessment of the risks of material misstatement of the consolidated financial statements, whether due to fraud or error. In making those risk assessments, we consider internal control relevant to the Group's preparation and fair presentation of the consolidated financial statements in order to design audit procedures that are appropriate in the circumstances, but not for the purpose of expressing an opinion on the effectiveness of the Group's internal control. An audit also includes evaluating the appropriateness of accounting policies used and the reasonableness of accounting estimates made by management, as well as evaluating the overall presentation of these consolidated financial statements.

We believe that the audit evidence we have obtained is sufficient and appropriate to provide a basis for our audit opinion.

Opinio

In our opinion, the consolidated financial statements present fairly, in all material respects, the consolidated financial position of the Group as at 31 December 2011, and of its consolidated financial performance and its consolidated cash flows for the year then ended, in accordance with International Financial Reporting Standards and comply with the Articles of Association of the Company and the UAE Federal Law No. (6) of 2007 concerning Insurance Companies and Agents.

Report on other legal and regulatory requirements

As required by the UAE Federal Law No. (8) of 1984 (as amended), we further confirm that we have obtained all information and explanations necessary for our audit, that proper financial records have been maintained by the Group and that the contents of the Directors' report which relate to these consolidated financial statements are in agreement with the Group's financial records. We are not aware of any violation of the above mentioned Law and the Articles of Association having occurred during the year ended 31 December 2011 which may have had a material adverse effect on the business of the Group or its financial position.

Munther Dajani 28 February 2012 Registration No. 268 **ADNIC**ANNUAL REPORT



Consolidated statement of financial position as at 31 December 2011

		2011	2010
	Note	AED '000	AED '000
Assets			
	0.5		4 044 0=4
Cash and bank	25	1,156,757	1,211,976
Trade and other receivables	7	888,200	682,719
Reinsurance contract assets	8	556,777	669,482
Statutory deposit	9	10,000	10,000
Investment in joint venture	10	2,204	2,204
Investments	11	577,477	591,516
Investment properties	12	421,593	393,500
Property and equipment	13	56,624	34,850
Total assets		3,669,632	3,596,247
Equity and liabilities			
Equity			
Share capital	14	375,000	375,000
Legal reserve	15	187,500	187,500
General reserve	16	1,200,000	1,200,000
Investments revaluation reserve	, ,	(36,896)	9,505
Retained earnings	17	298,707	279,406
Total equity		2,024,311	2,051,411
Liabilities			
Provision for end of service benefits	18	29,481	26,778
Trade and other payables	19	416,340	382,968
Insurance contract liabilities	8	1,199,500	1,098,360
Loans from financial institutions	20	-	36,730
Total liabilities		1,645,321	1,544,836
Total equity and liabilities		3,669,632	3,596,247

The consolidated financial statements were approved by the Board of Directors and signed on their behalf by the Chairman of the Board of Directors and Chief Executive Officer on 28 February 2012.

Chairman of the Board of Directors

Chief Executive Officer

The notes 1 to 28 form an integral part of these consolidated financial statements. The independent auditors' report is set out on page 6.

Consolidated income statement for the year ended 31 December 2011

	2011	2010
Note	AED'000	AED'000
26	2.065.041	1 770 107
26		1,770,197 (92,153)
	1,846,167	1,678,044
26	(933,099)	(1,042,599)
	30,636	47,183
	(902,463)	(995,416)
26	943,704	682,628
26		(838,171)
	118,534	112,847
	(796,311)	(725,324)
26	246,960	369,987
	(143,341)	(140,632)
	103,619	229,355
26	(692,692)	(495,969)
26	84,700	109,543
26	(66,035)	(72,780)
	18,665	36,763
26	24.790	9,983
26	(19,673)	(11,669)
	5,117	(1,686)
	274,794	221,736
21	7,561	15,314
	50,007	51,316
22	(174,205)	(145,966)
	158,157	142,400
23	0.42	0.38
	26 26 26 26 26 26 26 26 26 27 26 27 28 28 29 20 21 22	Note AED'000 26 2,065,841 (219,674) 1,846,167 ————————————————————————————————————

The notes 1 to 28 form an integral part of these consolidated financial statements. The independent auditors' report is set out on page 6.



Consolidated statement of comprehensive income for the year ended 31 December 2011

ANNUAL REPORT

	2011 AED'000	2010 AED'000
Comprehensive income for the year		
Net profit for the year	158,157	142,400
Other comprehensive income (OCI): Gain on sale of investments through OCI Effect of unrealized change in fair value of	1,206	-
investments through OCI	(47,607)	(25,495)
Total other comprehensive income	(46,401)	(25,495)
Total comprehensive income for the year	111,756	116,905
Net profit for the year attributable to: Equity holders of the Company Non-controlling interest	158,157	142,400
	158,157	142,400
Total comprehensive income attributable to: Equity holders of the Company Non-controlling interest	111,756	116,905 -
	111,756	116,905

The notes 1 to 28 form an integral part of these consolidated financial statements. The independent auditors' report is set out on page 6.

Consolidated statement of changes in equity for the year ended 31 December 2011

	Share capital AED'000	Legal reserve AED'000	reserve		Retained earnings AED'000	Total AED'000
Balance at 1 January 2010	375,000	176,222	1,200,000	37,340	244,294	2,032,856
Comprehensive income for the year						
Net profit for the year	-	-	-	-	142,400	142,400
Other comprehensive income for the year:						
Revaluation reserve transferred to retained earnings	-	-	-	(2,340)	2,340	-
Change in fair value for investments	-	-	-	(25,495)	-	(25,495)
Total other comprehensive income for the year				(27,835)	2,340	(25,495)
Total comprehensive income for the year				(27,835)	144,740	116,905
Transactions with owners, recorded directly in equity						
Transfer to legal reserve	-	11,278	-	-	(11,278)	-
Dividend paid	-	-	-	-	(93,750)	(93,750)
Total transactions with the owners of the Company		11,278			(105,028)	(93,750)
Directors' remuneration	-	-	-	-	(4,600)	(4,600)
Balance at 31 December 2010	375,000	187,500	1,200,000	9,505	279,406	2,051,411
Balance at 1 January 2011	375,000	187,500	1,200,000	9,505	279,406	2,051,411
Comprehensive income for the year						
Net profit for the year	-	-	-	-	158,157	158,157
Other comprehensive income for the year:						
Revaluation reserve transferred to retained earnings	-	-	-	1,206	(1,206)	-
Change in fair value for investments	-	-	-	(47,607)	-	(47,607)
Total other comprehensive income for the year				(46,401)	(1,206)	(47,607)
Total comprehensive income for the year				(46,401)	156,951	110,550
Transactions with owners, recorded directly in equity						
Transfer to legal reserve	-	-	-	-	-	-
Dividend paid	-	-	-	-	(131,250)	(131,250)
Total transactions with the owners of the Company					(131,250)	(131,250)
Directors' remuneration					(6,400)	(6,400)
Balance at 31 December 2011	375,000	187,500	1,200,000	(36,896)	298,707	2,024,311

The notes 1 to 28 form an integral part of these consolidated financial statements. The independent auditors' report is set out on page 6.



Consolidated statement of cash flows for the year ended 31 December 2011

•			
	Note	2011 AED'000	2010 AED'000
Operating activities	Note	ALD 000	ALD 000
Net profit for the year		158,157	142,400
Adjustments for:	13	7 7 7 7	4,241
Depreciation expense Directors' remuneration	15	7,757 (6,400)	(4,600)
Transfer from revaluation reserve to equity		(0,400)	2,340
Impairment loss on trade receivable		14,665	10,111
Net decrease on revaluation of investment property	12	12,500	23,300
Unrealized loss on investment through profit and loss	12	3,840	-
Unrealized loss on held-for-trading investments		3,040	1,620
Unwinding of discount		(626)	
End of service benefits charge		3,726	10,261
and of service serions enable			
Cash flows from operating activities before			
movements in working capital		193,619	189,673
Change in reinsurance contract assets		112,705	93,449
Change in trade and other receivables		(220,146)	(163,385)
Change in insurance contract liabilities		101,140	(20,694)
Change in trade and other payables		33,372	57,311
			(22.242)
Cash generated from operations		27,071	(33,319)
End of service benefits paid		(1,023)	(9,703)
Net cash generated from operating activities		219,667	146,651
Investing activities			
Disposals of held-for-trading investments		-	23,208
Disposals of investments		179,586	-
Decrease/(increase) in bank deposits		30,412	(22,450)
Proceeds from disposal of property			
and equipment		68	206
Net change in available-for-sale investments		-	(100,012)
Purchase of investments		(216,368)	(2.106)
Investment made in joint venture	40	(= 0.00)	(2,186)
Purchase of property and equipment	13	(7,999)	(29,811)
Change in investment property	12	(62,193)	
Net cash used in investing activities		(76,494)	(131,045)
Financing activities			
Change in loans from financial institutions		(36,730)	36,730
Dividend paid		(131,250)	(93,750)
Net cash used in financing activities		(167,980)	(57,020)
Net decrease in cash and cash equivalents		(24,807)	(41,414)
Cash and cash equivalents at the beginning			. , ,
of the year		194,743	236,157
Cash and cash equivalents at the end of year	25	169,936	194,743
cash and cash equivalents at the chu of year	23		

The notes 1 to 28 form an integral part of these consolidated financial statements. The independent auditors' report is set out on page 6.

Notes to the consolidated financial statements

1. Legal status and principal activities

Abu Dhabi National Insurance Company PSC (the "Company") is a public shareholding company incorporated in Abu Dhabi, United Arab Emirates, by Law No. (4) of 1972 as amended by Law No. (4) of 1974, and is governed by the provisions of Federal Law No. (6) of 2007 on Establishment of the Insurance Authority and Organization of its operations and Federal Law No. (8) of 1984 (as amended).

The Group's principal activity is the transaction of insurance and reinsurance business of all classes.

The registered office of the Group is Khalifa Street, ADNIC Building, P O Box 839, Abu Dhabi, UAE.

2. Basis of preparation

(a) Statement of compliance

The consolidated financial statements have been prepared in accordance with International Financial Reporting Standards (IFRSs) as issued by the International Accounting Standards Board (IASB) and applicable requirements of UAE Law.

(b) Basis of measurement

The consolidated financial statements are prepared under the historical cost basis except for the following:

- Financial instruments at fair value through profit and loss are measured at fair value;
- Financial instruments at fair value through other comprehensive income are measured at fair value; and
- Investment properties are measured at fair value.

The method used to fair value is discussed in note 3(b) and 6.

(c) Functional and presentation currency

These consolidated financial statements are presented in UAE Dirhams (AED), which is the Group's functional currency. Except as indicated, financial information presented in AED has been rounded to the nearest thousand.

(d) Use of estimates and judgments

The preparation of the consolidated financial statements in conformity with IFRSs requires management to make judgments, estimates and assumptions that affect the application of accounting policies and reported amounts of assets, liabilities, income and expenses.

Estimates and underlying assumptions are reviewed on an ongoing basis. Revisions to accounting estimates are recognized in the period in which the estimate is revised and in any future periods affected.

In particular, information about significant areas of estimation uncertainty and critical judgments in applying accounting policies that have the most significant effect on the amounts recognized in the consolidated financial statements are described in note 5.





3. Significant accounting policies

The accounting policies set out below have been applied consistently to all periods presented in these consolidated financial statements.

(a) Basis of consolidation

(i) Subsidiaries

Subsidiaries are entities controlled by the Group. Control exists when the Group has the power to govern the financial and operating policies of an entity so as to obtain benefits from its activities. The financial statements of subsidiaries are included in the consolidated financial statements from the date that control commences until the date that control ceases. The consolidated financial statements have been prepared using uniform accounting policies for like transactions and other events in similar circumstances.

The consolidated financial statements of the Group comprise the Company and its fully owned subsidiary Abu Dhabi National Insurance Company (Services) Ltd. which is registered in the United Kingdom and does not carry any insurance or reinsurance business.

(ii) Jointly Controlled Entities (equity accounted investees)

Jointly Controlled Entities are those entities over whose activities the Group has joint control, established by contractual agreement and requiring unanimous consent for strategic financial and operating decisions.

Jointly Controlled Entities are accounted for using the equity method (equity accounted investees) and are recognized initially at cost. The consolidated financial statements include the Group's share of the income and expenses and equity movements of equity accounted investees, after adjustments to align the accounting policies with those of the Group, from the date that significant influence or joint control commences until the date that significant influence or joint control ceases. When the Group's share of losses exceeds its interest in an equity accounted investee, the carrying amount of that interest (including any long-term investments) is reduced to nil and the recognition of further losses is discontinued except to the extent that the Group has an obligation or has made payments on behalf of the investee.

(iii) Transactions eliminated on consolidation

Intra-Group balances and transactions, and any unrealized income and expenses arising from intra-Group transactions, are eliminated in preparing the consolidated financial statements. Unrealized gains arising from transactions with equity accounted investees are eliminated against the investment to the extent of the Group's interest in the investee. Unrealized losses are eliminated in the same way as unrealized gains, but only to the extent that there is no evidence of impairment.

(b) Financial assets and liabilities

(i) Recognition

The Group initially recognizes deposits and debt securities issued on the date that they are originated. Regular way purchases and sales of financial assets are recognized on the trade date at which the Group commits to purchase or sell the asset. All other financial assets and liabilities (including assets designated at fair value through profit and loss) are initially recognized on the trade date at which the Group becomes a party to the contractual provisions of the instrument. A financial asset or financial liability is measured initially at fair value plus, for an item not at fair value through profit and loss, transaction costs that are directly attributable to its acquisition or issue.

Notes to the consolidated financial statements

3. Significant accounting policies (continued)

(b) Financial assets and liabilities (continued)

(ii) Derecognition

The Group derecognizes a financial asset when the contractual rights to the cash flows from the financial asset expire, or when it transfers the financial asset in a transaction in which substantially all the risks and rewards of ownership of the financial asset are transferred or in which the Group neither transfers nor retains substantially all the risks and rewards of ownership and it does not retain control of the financial asset. On derecognition of a financial asset, the difference between the carrying amount of the asset and the consideration received is recognized in:

- (i) Income statement, for securities held at amortized cost or FVTPL, or
- (ii) Other comprehensive income, for investments at FVTOCI. At the time of derecognition of FVTOCI investment any revaluation reserve is transferred to retained earnings.

The Group derecognizes a financial liability when its contractual obligations are discharged or cancelled or expire.

The Group also derecognizes certain assets when it writes off balances pertaining to the assets deemed to be uncollectible.

(iii) Designation at amortized cost

Debt instruments are classified as investments at amortized cost only if:

- (i) the asset is held within a business model whose objective is to hold assets in order to collect contractual cash flows; and
- (ii) the contractual terms of the financial asset give rise on specified dates to cash flows that are solely payments of principal and interest on the principal amount outstanding.

These instruments are initially recognized at cost and subsequently measured at amortized cost, calculated using the effective interest rate.

(iv) Designation as fair value through OCI ("FVTOCI")

The Group has classified equity shares at fair value through other comprehensive income ("FVTOCI") where these investments are not held for selling in near future.

These equity investments are initially recognized and subsequently measured at fair value in the consolidated statement of financial position. All changes in fair value are recognized in equity through other comprehensive income.

(v) Fair value through profit and loss

Fair value through profit and loss include trading assets that the Group acquires for the purpose of selling in the near term, or holds as part of a portfolio that is managed together for short-term profit taking.

Trading assets are initially recognized and subsequently measured at fair value in the consolidated statement of financial position with transaction costs taken directly to the consolidated income statement. All changes in fair value are recognized as part of net trading income in the consolidated income statement. Trading assets are not reclassified subsequent to their initial recognition.





3. Significant accounting policies (continued)

(b) Financial assets and liabilities (continued)

(vi) Other financial assets

Other non-derivative financial assets, such as cash and cash equivalents, statutory deposits, insurance and other receivables are measured at amortized cost using the effective interest method, less any impairment losses.

(vii) Offsetting

Financial assets and liabilities are set off and the net amount presented in the statement of financial position when, and only when, the Group has a legal right to set off the amounts and intend either to settle on a net basis, or to realise the asset and settle the liability simultaneously.

Income and expenses are presented on a net basis only when permitted by accounting standards. Gains and losses arising from a Group of similar transactions are reported on a net basis.

(viii) Amortized cost measurement

The amortized cost of a financial asset or liability is the amount at which the financial asset or liability is measured at initial recognition, minus principal repayments, plus or minus the cumulative amortization using the effective interest method of any difference between the initial amount recognized and the maturity amount, minus any reduction for impairment.

(ix) Fair value measurement

The determination of fair values of financial assets and liabilities is based on quoted market prices or dealer quotations for financial instruments traded in active markets. A market is regarded as active if quoted prices are readily and regularly available and represent actual and regularly occurring market transactions on an arm's length basis.

For financial instruments not traded on an active market, fair value is determined based on recent transactions, brokers' quotes or a valuation technique.

Valuation techniques include using recent arm's length transactions between knowledgeable, willing parties (if available), reference to the current fair value of other instruments that are substantially the same, discounted cash flow analyses and option pricing models. The chosen valuation technique makes maximum use of market inputs, relies as little as possible on estimates specific to the Group, incorporates all factors that market participants would consider in setting a price, and is consistent with accepted economic methodologies for pricing financial instruments. Inputs to valuation techniques reasonably represent market expectations and measures of the risk-return factors inherent in the financial instrument.

The best evidence of the fair value of a financial instrument at initial recognition is the transaction price, i.e., the fair value of the consideration given or received, unless the fair value of that instrument is evidenced by comparison with other observable current market transactions in the same instrument (i.e. without modification or repackaging) or based on a valuation technique whose variables include only data from observable markets.

Notes to the consolidated financial statements

3. Significant accounting policies (continued)

(b) Financial assets and liabilities (continued)

(x) Identification and measurement of impairment

At each reporting date the Group assesses whether there is objective evidence that financial assets carried at amortized cost are impaired. A financial asset or a group of financial assets is/(are) impaired when objective evidence demonstrates that a loss event has occurred after the initial recognition of the asset(s), and that the loss event has an impact on the future cash flows of the asset(s) that can be estimated reliably.

The Group considers evidence of impairment at both a specific asset and collective level. All individually significant assets are assessed for specific impairment. All individually significant assets found not to be specifically impaired are then collectively assessed for any impairment that has been incurred but not yet identified.

Impairment losses on financial assets carried at amortized cost are measured as the difference between the carrying amount of the financial asset and the present value of estimated cash flows discounted at the original effective interest rate. Impairment losses are recognized in the consolidated income statement and reflected in an allowance account against such financial assets. When a subsequent event causes the amount of impairment loss to decrease, the decrease in impairment loss is reversed through the consolidated income statement.

(xi) Other financial instruments

Other financial liabilities include amounts payable in the future to agents and intermediaries in respect of insurance contracts issued by the Group. Payments are made on an annual basis on the anniversary of the inception of a contract if a contract has not been surrendered at that date.

These financial liabilities are measured at fair value on initial recognition. Fair value is determined by discounting the present value of the expected future payments at the discount rate that reflects current market assessment of the time value of money for a liability of equivalent average duration.

Subsequent to initial recognition these financial liabilities are stated at amortized cost using the effective interest method.

(c) Cash and cash equivalents

Cash and cash equivalents include cash on hand and deposits held at call with banks with original maturities of three months or less.

(d) Investments at fair value through profit and loss

These are financial assets classified as held-for-trading or designated as such upon initial recognition. These are initially recognized and subsequently measured at fair value with transaction costs taken directly to the consolidated income statement. All related realized and unrealized gains or losses are included in net investment and other income.

(e) Investments at fair value through other comprehensive income ("FVTOCI")

Equity shares that are kept at fair value through other comprehensive income are remeasured at fair value. Unrealized gains or losses are recognized in other comprehensive income. Upon derecognition the cumulative gain or loss previously recognized in other comprehensive income is directly transferred to retained earnings. Any difference between the sales proceeds and carrying value is taken to equity through other comprehensive income.

For such a financial asset, exchange differences are recognized in the consolidated comprehensive income statement.





3. Significant accounting policies (continued)

(f) Insurance contracts

(i) Classification

The Group issues contracts that transfer either insurance risk or both insurance and financial risks. The Group does not issue contracts that transfer only financial risks.

Contracts under which the Group accepts significant insurance risk from another party (the policyholder) by agreeing to compensate the policyholder if a specified uncertain future event (the insured event) adversely affects the policyholder are classified as insurance contracts. Insurance risk is significant if an insured event could cause the Group to pay significant additional benefits due to occurrence of the insured event as compared to the non-occurrence.

Insurance contracts may also transfer some financial risk. Financial risk is the risk of a possible future change in one or more of a specified interest rate, security price, commodity price, foreign exchange rate, index of prices or rates, credit rating or credit index or other variable, provided in the case of a non-financial variable that the variable is not specific to a party to the contract.

Once a contract is classified as an insurance contract it remains classified as an insurance contract until all rights and obligations are extinguished or expired.

(ii) Recognition and measurement

Premium

Gross premiums written reflect business incepted during the year, and exclude any fees and other amounts collected with and calculated based on premiums. These are recognized when underwriting process is complete and policies are issued.

The earned proportion of premiums is recognized as income. Premiums are earned from the date of attachment of risk over the indemnity period and unearned premium is calculated using the basis described below:

Unearned premium provision

Unearned premiums are computed using mathematical models to spread premium written evenly over period of coverage and are equal or higher than the minimum stipulated in the United Arab Emirates (UAE) Insurance Companies law.

(iii) Claims

Claims incurred comprise the settlement and the internal and external handling costs for paid claims and changes in the provisions for outstanding claims arising from events occurring during the financial period. Where applicable, deductions are made for salvage and their recoveries.

Claims outstanding comprise provisions for the Group's estimate of the ultimate cost of settling all claims incurred but unpaid at the reporting date whether reported or not, and related internal and external claims handling expenses and reduced by expected salvage and other recoveries. Claims outstanding are assessed by reviewing individual reported claims. Provisions for claims outstanding are not discounted. Adjustments to claims provisions established in prior periods are reflected in the consolidated financial statements of the period in which the adjustments are made. The methods used, and the estimates made, are reviewed regularly.

Notes to the consolidated financial statements

3. Significant accounting policies (continued)

(f) Insurance contracts (continued)

(iv) Provision for premium deficiency/liability adequacy test

Provision is made for premium deficiency arising from insurance contracts where the expected value of claims and expenses attributable to the unexpired periods of policies in force at the consolidated statement of financial position date exceeds the unearned premiums provision and already recorded claim liabilities in relation to such policies. The provision for premium deficiency is calculated by reference to classes of business which are managed together, after taking into account the future investment return on investments held to back the unearned premiums and claims provisions.

(v) Reinsurance

The Group cedes reinsurance in the normal course of business for the purpose of limiting its net loss potential through the diversification of its risks. Assets, liabilities and income and expense arising from ceded reinsurance contracts are presented separately from the assets, liabilities, income and expense from the related insurance contracts because the reinsurance arrangements do not relieve the Group from its direct obligations to its policyholders.

Amounts due to and from reinsurers are accounted for in a manner consistent with the related insurance policies and in accordance with the relevant reinsurance contracts. Reinsurance premiums are deferred and expensed using the same basis as used to calculate unearned premium reserves for related insurance policies. The deferred portion of ceded reinsurance premiums is included in reinsurance assets.

Reinsurance assets are assessed for impairment at each consolidated statement of financial position date. A reinsurance asset is deemed impaired if there is objective evidence, as a result of an event that occurred after its initial recognition, that the Group may not recover all amounts due, and that event has a reliably measurable impact on the amounts that the Group will receive from the reinsurer. Impairment losses on reinsurance assets are recognized in statement of income in the period in which they are incurred.

Profit commission in respect of reinsurance contracts is recognized on upfront basis and reinsurance commission is recognized when right to receive is created.

(vi) Deferred acquisition cost

For general insurance contracts, the deferred acquisition cost asset represents the proportion of acquisition costs which corresponds to the proportion of gross premiums written that is unearned at the consolidated statement of financial position date.

(vii) Insurance receivables and payables

Amounts due from and to policyholders, agents and reinsurers are financial instruments and are included in insurance receivables and payables, and not in insurance contract liabilities or reinsurance contract assets.

(viii) Insurance contract liabilities

Insurance contract liabilities towards outstanding claims are made for all claims intimated to the Group and still unpaid at the consolidated statement of financial position date, in addition for claims incurred but not reported. The unearned premium considered in the insurance contract liabilities comprise the estimated proportion of the gross premiums written which relates to the periods of insurance subsequent to the consolidated statement of financial position date. This provision computed using mathematical models to spread premium written evenly over period of coverage and are equal or higher than the minimum stipulated in the United Arab Emirates (UAE) Insurance Companies law.

The reinsurers' portion towards the above outstanding claims, claims incurred but not reported and unearned premium is classified as reinsurance contract assets in the consolidated financial statements.





3. Significant accounting policies (continued)

(g) Property and equipment

(i) Recognition and measurement

All items of property and equipment are measured at cost less accumulated depreciation and impairment losses.

Cost includes expenditures that are directly attributable to the acquisition of the asset. Purchased software that is integral to the functionality of the related equipment is capitalized as part of that equipment. The cost of self-constructed assets includes the cost of materials and direct labor, any other costs directly attributable to bringing the asset to a working condition for its intended use, and the costs of dismantling and removing the items and restoring the site on which they are located.

Subsequent cost

The cost of replacing a part of property and equipment is recognized in the carrying amount of the item if it is probable that future economic benefits within the part will flow to the group and its cost can be measured reliably. The carrying amount of the replaced part is derecognized. The cost of day-to-day servicing of property and equipment is recognized in the consolidated income statement.

Gains and losses on disposal of an item of property and equipment is determined by comparing the proceeds from disposal with the carrying amount of property and equipment and is recognized net within other operating income in the consolidated income statement.

(ii) Depreciation

Depreciation is recognized in the consolidated income statement on a straight-line basis over the remaining economic useful lives of all property and equipment. Freehold land and capital work in progress are not depreciated.

The economic useful lives of assets, from the date of manufacture, for the current and comparative period are estimated to be as follows:

	Useful life
Building	15 years
Furniture and fixture	5 years
Office equipment	5 years
Motor vehicles	5 years

Depreciation methods, useful lives and residual values are reassessed at each reporting date.

(iii) Impairment

The carrying amounts are reviewed at each reporting date for indication of impairment. If any such indication exists then the asset's recoverable amount is estimated. The recoverable amount of an asset or cash generating unit is the greater of its value in use and its fair value less costs to sell. In assessing value in use, the estimated future cash flows are discounted to their present value using a discount rate that reflects current market assessments of the time value of money and the risks specific to the asset.

An impairment loss is recognized in the consolidated income statement to the extent that carrying values do not exceed the recoverable amounts.

Notes to the consolidated financial statements

3. Significant accounting policies (continued)

(h) Investment properties

Investment properties are properties held either to earn rental income or for capital appreciation or for both but not for sale in the ordinary course of business, use in the production or supply of goods or services or for administrative purposes. Investment properties are measured at fair value with any change therein recognized in operating income in the consolidated income statement.

When the use of a property changes such that it is reclassified as property and equipment, its fair value at the date of reclassification becomes its cost for subsequent accounting.

The Group hold investment properties which is discussed in note 12.

(i) Revenue non-insurance

Revenue is measured at the fair value of the consideration received or receivable in the normal course of business.

Rental income

Rental income from investment properties is recognized on a straight-line basis over the term of the relevant lease and is stated net of related depreciation and other expenses.

Interest income

Interest income is accrued on a time proportion basis, by reference to the principal outstanding and the effective interest rate applicable.

Dividend income

Dividend income is recognized when the right to receive dividend is established. Usually this is the ex-dividend date for equity securities.

Fee and commission income

Fee and commissions received or receivable which do not require the Group to render further service are recognized as revenue by the Group on the effective commencement or renewal dates of the related policies.

Realized and unrealized gain

Net gains/losses on financial assets classified at fair value through profit and loss and fair value through other comprehensive income are described in notes 3(d) and 3(e) respectively.

(j) Foreign currency

Transactions denominated in foreign currencies are translated to AED at the foreign exchange rates ruling at the date of the transaction. Monetary assets and liabilities denominated in foreign currencies are translated to AED at the foreign exchange rates ruling at the consolidated statement of financial position date. Non-monetary assets and liabilities denominated in foreign currencies, which are stated at historical cost, are translated to AED at the foreign exchange rate ruling at the date of the transaction. Realized and unrealized exchange gains and losses have been dealt with in the consolidated income statement.





3. Significant accounting policies (continued)

(k) Lease payments

Payments made under operating leases are recognized in profit or loss on a straight-line basis over the term of the lease. Lease incentives received are recognized as an integral part of the total lease expense, over the term of the lease. All of the Company's operating lease contracts are renewable annually.

(l) Leased assets

Leases in terms of which the Group assumes substantially all the risks and rewards of ownership are classified as finance leases. Upon initial recognition the leased asset is measured at an amount equal to the lower of its fair value and the present value of the minimum lease payments. Lease payments are separated using the interest rate implicit in the lease to identify the finance cost, which is charged against income over the lease period, and the capital repayment, which reduces the liability to the lessor. Subsequent to initial recognition, the asset is accounted for in accordance with the accounting policy applicable to that asset.

The Group enters into operating leases for their investment properties. Rental income from such operating leases is recognized on a straight-line basis over the term of the relevant lease.

(m) Provisions

A provision is recognized if, as a result of a past event, the Group has a present legal or constructive obligation that can be estimated reliably, and it is probable that an outflow of economic benefits will be required to settle the obligation. Where the effect of time value of money is material, provisions are determined by discounting the expected future cash flows, at a pre-tax rate, that reflects current market assessments of the time value of money and, where appropriate, the risks specific to the liability.

(n) Staff end of service benefits

UAE Operations:

Defined benefit plan

Provision is made for employee end of service benefits in accordance with the Group's policy, which meets the requirements of the UAE Federal Labor Law applicable to an employee's accumulated period of service at the consolidated statement of financial position date.

An actuarial valuation is not performed on staff end of service benefits and other benefits as the net impact of the discount rate and future salary and benefits level on the present value of the benefits obligation are not expected by management to be significant.

Defined contribution plan

The Group pays its obligations regarding UAE citizens into a Social Security and UAE Pension Fund in accordance with the UAE Federal Law No. (7) of 1999 for Pension and Social Security.

Foreign Operations:

The Group provides for staff end of service benefits for its employees based overseas in accordance with the applicable regulations.

Notes to the consolidated financial statements

3. Significant accounting policies (continued)

(o) Directors' remuneration

In accordance with the Ministry of Economy and Commerce interpretation of Article 118 of Federal Law No. (8) of 1984 (as amended), Directors' remuneration has been treated as an appropriation from equity.

(p) Dividend

Dividend distribution to the Group's shareholders is recognized as a liability in the Group's consolidated financial statements in the period in which the dividends are approved by the Group's shareholders.

(q) Earnings per share

The Group presents basic and diluted earnings per share (EPS) data for its ordinary shares. Basic EPS is calculated by dividing the profit or loss attributable to ordinary shareholders of the Group by the weighted average number of ordinary shares outstanding during the period.

(r) Segment reporting

• IFRS 13:

An operating segment is a component of the Group that engages in business activities from which it may earn revenues and incur expenses, including revenues and expenses that relate to transactions with any of the Group's other components. All operating segments' operating results are reviewed regularly by the Group's management committee to make decisions about resources to be allocated to the segment and assess its performance, and for which discrete financial information is available in note 26.

(s) New standards and interpretations not yet adopted

A number of new standards, amendments to standards and interpretations are not yet effective for the year ended 31 December 2011, and have not been applied in preparing these consolidated financial statements:

IAS 1 amendments: Presentation of financial statements 1 July 2012
IAS 27: Separate financial statements 1 January 2013
IAS 28: Investment in associate and joint ventures 1 January 2013
IFRS 7: Financial instrument disclosures 1 July 2011
IFRS 10: Consolidation financial statements 1 January 2013
IFRS 11: Joint arrangements 1 January 2013
IFRS 12: Disclosure of interest in other entities 1 January 2013

The application of these new standards, interpretations and amendments will not have a material impact on the Group's consolidated financial statements in the period of initial application.

Fair value measurements 1 January 2013





4. Risk management

This section summarizes the risks faced by the Group and the way the Group manages them.

(a) Introduction and overview

(i) Overall framework

The primary objective of the Group's risk and financial management framework is to protect the Group's shareholders from events that hinder the sustainable achievement of the set financial performance objectives. Management recognizes the critical importance of having efficient and effective risk management systems in place.

(ii) Capital management framework

The Group has an internal risk management framework for identifying risks to which each of its business units and the Group as a whole is exposed, quantifying their impact on economic capital. The internal framework estimates indicate how much capital is needed to mitigate the risk of insolvency to a selected remote level of risk applied to a number of tests (both financial and non-financial) on the capital position of the business.

(iii) Regulatory framework

Regulators are primarily interested in protecting the rights of the policyholders and shareholders and monitor closely to ensure that the Group is satisfactorily managing affairs for their benefit. At the same time, the regulators are also interested in ensuring that the Group maintains an appropriate solvency position to meet unforeseen liabilities arising from economic shocks or natural disasters.

The operations of the Group are also subject to regulatory requirements within the UAE. Such regulations not only prescribe approval and monitoring of activities, but also impose certain restrictive provisions to minimise (e.g. unearned premium reserve) the risk of default and insolvency on the part of the insurance companies to meet unforeseen liabilities as these arise.

(b) Insurance risk

The Group accepts insurance risk through its written insurance contracts. The Group is exposed to uncertainty surrounding the timing, frequency and severity of claims under these contracts.

The Group writes the following types of general insurance contracts:

- Marine hull insurance
- Marine cargo
- Aviation insurance
- Engineering insurance
- Liability insurance
- Property insurance
- Accident insurance
- Group life insurance Motor insurance
- Health insurance

Two key elements of the Group's insurance risk management framework are its underwriting strategy and reinsurance strategy, as discussed below.

Notes to the consolidated financial statements

4. Risk management (continued)

(b) Insurance risk (continued)

Underwriting strategy

The Group's underwriting strategy is to build balanced portfolios based on a large number of similar risks. This reduces the variability of the portfolios outcome.

The underwriting strategy is set out by the Group that establishes the classes of business to be written, the territories in which business is to be written and the industry sectors in which the Group is prepared to underwrite. This strategy is cascaded by the business units to individual underwriters through detailed underwriting authorities that set out the limits that any one underwriter can write by line size, class of business, territory and industry in order to ensure appropriate risk selection within the portfolio. All general insurance contracts except marine, are annual in nature and the underwriters have the right to refuse renewal or to change the terms and conditions of the contract at renewal.

Medical selection is part of the Group's underwriting procedures, whereby premiums are charged to reflect the health condition and family medical history of the applicants. Pricing is based on assumptions, such as mortality and persistency, which consider past experience and current trends. Contracts, including specific risks and guarantees, are tested for profitability according to predefined procedures before approval.

Products are reviewed by the business units on an annual basis to confirm, or otherwise, that pricing assumptions remain appropriate. Analysis is performed on earnings and liability movements to understand the source of any material variation in actual results from what was expected. This confirms the appropriateness of assumptions used in underwriting and pricing.

The Group operates a number of oversight committees that monitor aggregate risk data and take overall risk management decisions.

Reinsurance strategy

The reinsurance arrangements include excess and catastrophe coverage. The Group reinsures a portion of the insurance risks it underwrites in order to control its exposure to losses and protect capital resources.

Ceded reinsurance contains credit risk, as discussed in the financial risk management note. The Group has a Reinsurance department that is responsible for setting the minimum security criteria for acceptable reinsurance and monitoring the purchase of reinsurance by the business units against those criteria. The department monitors developments in the reinsurance programme and its ongoing adequacy.

The underwriters buy a combination of proportionate and non-proportionate reinsurance treaties to reduce the net exposure to the Group. In addition, underwriters are allowed to buy facultative reinsurance in certain specified circumstances. All purchases of facultative reinsurance are subject to business unit pre-approval and the total expenditure on facultative reinsurance is monitored regularly by reinsurance department.

The estimated loss ratios are analyzed below by class of business for the current and previous year:

Ratio
5.4%
0.2%
0.2 /0



4. Risk management (continued)

(b) Insurance risk (continued)

Claim development process

The following schedule reflects the actual claims (based on year end estimates including IBNR) compared to the previous estimates for the last five years on an accident year basis for motor and financial year basis for non-motor:

Motor claims (gross):

	2007 AED'000	2008 AED'000	2009 AED'000	2010 AED'000	2011 AED'000	Total AED'000
At the end of the	400 202	164041	142 706	104 257	147204	1 0 4 9 5 0 1
reporting year	488,293	164,941	143,796	104,257	147,304	1,048,591
One year later	564,940	198,661	219,749	134,288		1,117,638
Two years later	573,524	210,448	215,962			999,934
Three years later	569,122	210,597				779,719
Four years later	569,733					569,733
Current estimate of cumulative claims	569,733	210,597	215,962	134,288	147,304	1,277,884
Cumulative payments to date	(571,042)	(211,715)	(219,229)	(122,517)	(139,259)	(1,263,762)
Liability recognized in the consolidated statement of financial position	(1,309)	(1,118)	(3,267)	11,771	8,045	14,122

Notes to the consolidated financial statements

4. Risk management (continued)

(b) Insurance risk (continued)

Claim development process (continued)

Non-Motor claims (gross):

	2007 AED'000	2008 AED'000	2009 AED'000	2010 AED'000	2011 AED'000	Total AED'000
At the end of the						
reporting year	1,155,868	214,862	211,441	141,377	110,879	1,834,427
One year later	1,533,834	383,425	490,778	593,742		3,001,779
Two years later	1,675,465	385,243	586,324			2,647,032
Three years later	1,657,499	379,137				2,036,636
Four years later	1,522,942					1,522,942
Current estimate of cumulative claims	1,522,942	379,137	586,324	593,742	110,879	3,193,024
Cumulative payments to date	(1,439,142)	(355,339)	(555,359)	(545,383)	(49,918)	(2,945,141)
Liability recognized in the consolidated statement of financial position	83,800	23,798	30,965	48,359	60,961	247,883
- Parising Parising			=======================================			

4. Risk management (continued)

(b) Insurance risk (continued)

Sensitivity of underwriting profit and losses

The contribution by the insurance operations to the net profit of the Group stood at 100% for the year ended 31 December 2011 (2010 - 100%). The Group does not foresee any adverse change in the contribution of insurance profit due to the following reasons:

The Group has an overall risk retention level in the region of 55% (2010 – 41%) and this is mainly due to low retention levels in Engineering and Fire and Accident lines. However, for other lines of business the Group is adequately covered by excess of loss reinsurance programs to guard against any major financial impact.

The Group has net commission earnings of around 7% (2010 - 17%) of the net underwriting income predominantly from the reinsurance placement which remains as a comfortable source of income.

Concentration of insurance risk

In common with other insurance companies, in order to minimize financial exposure arising from large insurance claims, the Group, in the normal course of business, enters into arrangements with other parties for reinsurance purposes.

To minimize its exposure to significant losses from reinsurer insolvencies, the Group evaluates the financial condition of its reinsurers and monitors concentrations of credit risk arising from similar geographic regions, activities or economic characteristics of the reinsurers. Reinsurance ceded contracts do not relieve the Group from its obligations to policyholders. The Group remains liable to its policyholders for the portion reinsured to the extent that any reinsurer does not meet the obligations assumed under the reinsurance agreements.

The concentration of insurance risk as at 31 December 2011 was as follows:

	Marine and aviation		Non-marine		Total sum insured	
	Gross	Net	Gross	Net	Gross	Net
	AED'000	AED'000	AED'000	AED'000	AED'000	AED'000
UAE	162,800,387	8,414,729	289,585,729	67,386,941	452,386,116	75,801,670
GCC countries	15,565,319	203,673	18,039,260	3,625,119	33,604,579	3,828,792
Others	23,322,321	106,379	12,303,736	1,829,167	35,626,057	1,935,546
	201,688,027	8,724,781	319,928,725	72,841,227	521,616,752	81,566,008

Notes to the consolidated financial statements

4. Risk management (continued)

(b) Insurance risk (continued)

Concentration of insurance risk (continued)

The concentration of insurance risk as at 31 December 2010 was as follows:

	Marine and aviation		Non-marine		Total sum insured	
	Gross	Net	Gross	Net	Gross	Net
	AED'000	AED'000	AED'000	AED'000	AED'000	AED'000
UAE	158,107,277	3,333,850	224,773,635	43,587,198	382,880,912	46,921,048
GCC countries	12,195,174	234,310	11,080,648	417,239	23,275,822	651,549
Others	4,398,327	109,768	11,087,678	777,515	15,486,005	887,283
	174,700,778	3,677,928	246,941,961	44,781,952	421,642,739	48,459,880

(c) Financial risk

The group has exposure to the following risk from financial instruments:

- (i) Credit risk
- (ii) Liquidity risk
- (iii) Market risks
- (iv) Operational risks

This note presents information about the Group's exposure to each of the above risks, the Group's objectives, policies and processes for measuring and managing risk, and the Group's management of capital.



4. Risk management (continued)

(c) Financial risk (continued)

(i) Credit risk

Credit risk is the risk that one party to a financial instrument will cause a financial loss to the other party by failing to discharge an obligation.

A credit risk policy setting out the assessment and determination of what constitutes credit risk for the Group has been established and policies and procedures are in place to mitigate the Group's exposure to credit risk:

Maximum exposure:

	2011	2010
	AED'000	AED'000
Investments at amortized cost	152,499	105,282
Statutory deposit	10,000	10,000
Reinsurance contract assets	556,777	669,482
Trade and other receivables	823,612	629,718
Cash and bank	1,156,757	1,211,976
Total	2,699,645	2,626,458

Compliance with the policy is monitored and exposures and breaches are regularly reviewed for changes in the risk environment.

For all classes of financial assets held by the Group, the maximum credit risk exposure to the Group is the carrying value as disclosed in the consolidated financial statements at the consolidated statement of financial position date.

Reinsurance is placed with reinsurers approved by the management, which are generally international reputed companies.

To minimise its exposure to significant losses from reinsurer insolvencies, the Group evaluates the financial condition of its reinsurers and monitors concentrations of credit risk arising from similar geographic regions, activities or economic characteristics of the reinsurers.

Management of credit risk

The Group has adopted a policy of only dealing with creditworthy counterparties as a means of mitigating the risk of financial loss from defaults. The Group's exposure and the credit ratings of its counterparties are continuously monitored and the aggregate value of transactions concluded is spread amongst approved counterparties. Credit exposure is controlled by counterparty limits that are reviewed and approved by management annually.

The credit risk on liquid funds maintained with banks is limited because the counterparties are banks with high credit-rating assigned by international credit-rating agencies or reputable local banks closely monitored by the regulatory body.

The carrying amount of financial assets recorded in the consolidated financial statements, which is net of impairment losses, represents the Group's maximum exposure to credit risk for such receivables and liquid funds.

At each reporting date, management performs an assessment of creditworthiness of reinsurers and updates the reinsurance purchase strategy, ascertaining suitable allowance for impairment if required.

Notes to the consolidated financial statements

4. Risk management (continued)

(c) Financial risk (continued)

(ii) Liquidity risk

Liquidity risk is the risk that the Group will encounter difficulty in meeting obligations associated with its financial liabilities.

Liquidity requirements are monitored on a daily basis and management ensures that sufficient funds are available to meet commitments as they arise.

Management of liquidity risk

Ultimate responsibility for liquidity risk management rests with the Board of Directors, which has built an appropriate liquidity risk management framework for the management of the Group's short, medium and long-term funding and liquidity management requirements. The Group manages liquidity risk by maintaining adequate reserves by continuously monitoring forecast and actual cash flows and matching the maturity profiles of financial assets and liabilities.

Details of the Group's financial liabilities are summarized in the table below by the maturity profile of the Group's assets and liabilities based on the contractual repayment arrangements. The contractual maturities of liabilities have been determined on the basis of the remaining period at the reporting date to the contractual maturity date. The maturity profile is monitored by management to ensure adequate liquidity is maintained.

	Contractual cash outflows			
	Carrying amount AED'000	Notional amount AED'000	0 to 180 days AED'000	181 to 365 days AED'000
Financial liabilities at 31 December 2011				
Insurance contract liabilities	262,006	(262,006)	-	(262,006)
Trade and other payables	413,274	(413,274)	(413,274)	-
Total	675,280	(675,280)	(413,274)	(262,006)
Financial liabilities at 31 December 2010				
Insurance contract liabilities	380,540	(380,540)	-	(380,540)
Loans from financial institutions	36,730	(36,730)	-	(36,730)
Trade and other payables	358,472	(358,472)	(358,472)	-
Total	775,742	(775,742)	(358,472)	(417,270)





4. Risk management (continued)

(c) Financial risk (continued)

(iii) Market risk

Market risk is the risk that the value of a financial instrument will fluctuate as a result of changes in market prices, whether those changes are caused by factors specific to the individual security, or its issuer, or factors affecting all securities traded in the market. The Group limits market risk by maintaining a diversified portfolio and by continuous monitoring of developments in local equity and debt markets. In addition, the Group actively monitors the key factors that affect market movements, including analysis of the operational and financial performance of investees.

Management of market risks

The Group is exposed to market price risk with respect to its quoted investments and investment properties.

The Group separates its exposure to market risk between trading and non-trading portfolios. Trading portfolios include positions arising from market making and proprietary position taking, together with financial assets and liabilities that are managed on a fair value basis.

The Group limits market risk by maintaining a diversified portfolio and by continuous monitoring of developments in the market. In addition, the Group actively monitors the key factors that affect stock and market movements, including analysis of the operational and financial performance of investees.

Interest rate risk

Interest rate risk arises from interest bearing financial instruments and reflects the possibility that changes in interest rates will adversely affect the value of the financial instruments and the related income. The Group manages this risk principally through monitoring interest rate gaps and by matching the re-pricing profile of assets and liabilities.

The substantial portion of the Group's assets and liabilities are re-priced within one year. Accordingly, interest rate risk is limited to that extent.

The effective interest rate of a monetary financial instrument is the rate that, when used in a present value calculation, results in the carrying amount of the instrument. The rate is an original effective interest rate for a fixed rate instrument carried at amortized cost and a current market rate for a floating instrument or an instrument carried at fair value.

Sensitivity analysis

At the consolidated statement of financial position date if the interest rates are 1% (100 basis point) higher/lower and all the other variables were held constant the Group's net profit would have increased/decreased by AED 11,189 thousand (2010 – AED 11,772 thousand).

The Group's interest rate risk is based on contractual arrangements with the carrying amount AED 1,118,859 thousand (2010: 1,177,179 thousand).

Notes to the consolidated financial statements

4. Risk management (continued)

(c) Financial risk (continued)

(iii) Market risk (continued)

Currency risk

Currency risk is the risk that the value of a financial instrument will fluctuate due to changes in foreign exchange rates and arises from financial instruments denominated in a foreign currency. The Group's functional currency is the LIAE Dirham

The Group has considerable exposures denominated in US Dollar, the AED Dirham which is pegged to the US Dollar since November 1980 and accordingly, the Group's exposure to currency risk is limited to that extent.

Equity price risk

Equity price risk arises from the change in fair value of equity investments. The Group manages this risk through diversification of investments in terms of geographical distribution and industry concentration.

Sensitivity analysis

At the consolidated statement of financial position date if the equity prices are 10% higher/lower as per the assumptions mentioned below and all the other variables were held constant:

For investments held at fair value through profit or loss:

• Net profit would have increased/decreased by AED 840,845 (2010 – AED 3,213,934)

For investments held at fair value through other comprehensive income:

Changes in revaluation reserves of shares would increase/decrease by AED 41,657,042 (2010 – AED 45,409,464) as a result of the changes in fair value of quoted shares

(iv) Operational risk

Operational risk is the risk of direct or indirect loss arising from a wide variety of causes associated with the Group's processes, human error, technology and infrastructure, and from external factors other than credit, market and liquidity risks such as those arising from legal and regulatory requirements and generally accepted standards of corporate behavior. Operational risks arise from all of the Group's operations.

The Group's objective is to manage operational risk so as to balance the avoidance of financial losses and damage to the Group's reputation with overall cost effectiveness and to avoid control procedures that restrict initiative and creativity.





4. Risk management (continued)

(c) Financial risk (continued)

(iv) Operational risk (continued)

The Board has oversight responsibilities for operational risk management in the Group. These responsibilities are exercised through Risk Management committee with an established framework of policies and procedures to identify, assess, monitor, control, manage and report risks. The Risk Management Committee employs clear internal policies and procedures to reduce the likelihood of any operational losses. Where appropriate, risk is mitigated by way of insurance. The framework also provides the interrelation with other risk categories.

Compliance with policies and procedures is supported by periodic reviews undertaken by the Audit and Compliance Division. The results of these reviews are discussed with the management of the business unit to which they relate, with summaries submitted to the Audit Committee and senior management of the Group.

(d) Capital risk management

The Group's objectives when managing capital is to comply with the insurance capital requirements required by UAE Federal Law No. (9) of 1984, as amended and UAE Federal Law No. (6) of 2007 concerning Insurance Companies and Agents.

In UAE, the local insurance regulator specifies the minimum amount and type of capital that must be held by the Group in addition to its insurance liabilities. The minimum required capital (presented in the table below) must be maintained at all times throughout the year. The Group is subject to local insurance solvency regulations with which it has complied with during the year. The Group has incorporated in its policies and procedures the necessary tests to ensure continuous and full compliance with such regulations.

The table below summarises the minimum regulatory capital of the Group and the total capital held.

	2011 AED'000	2010 AED'000
Total capital held	375,000	375,000
Minimum regulatory capital	100,000	100,000

Notes to the consolidated financial statements

5. Use of estimates and judgments

In the process of applying the Group's accounting policies, management has made the following estimates and judgments, which have the most significant effect on the amounts recognized in the consolidated financial statements.

Key sources of estimation uncertainty

The areas of the Group's business containing key sources of estimation uncertainty include the measurement of insurance contract provisions and the determination of the fair values of financial instruments.

Critical accounting judgments in applying the Group's accounting policies

Measurement of insurance contract provisions

The Group's accounting policy in respect of insurance contract accounting is discussed in more detail in note 3(f). The key assumptions made in respect of insurance contract liabilities are included in note 3(f) (viii).

Insurance contract classification

Contracts are classified as insurance contracts where they transfer significant insurance risk from the holder of the contract to the Group. The Group's accounting policy for the classification of insurance is discussed in more detail in note 3(f) (i).

There are a number of contracts sold where the Group exercises judgment about the level of insurance risk transferred. The level of insurance risk is assessed by considering whether there are any scenarios with commercial substance in which the Group is required to pay significant additional benefits. These benefits are those which exceed the amounts payable if no insured event were to occur. These additional amounts include claims liability and assessment costs, but exclude the loss of the ability to charge the holder of the contract for future services.

Provision for outstanding claims, whether reported or not

Considerable judgment by management is required in the estimation of amounts due to the contract holders arising from claims made under insurance contracts. Such estimates are necessarily based on significant assumptions about several factors involving varying, and possible significant, degrees of judgment and uncertainty and actual results may differ from management's estimates resulting in future changes in estimated liabilities.

In particular, estimates have to be made both for the expected ultimate cost of claims reported at the consolidated statement of financial position date and for the expected ultimate cost of claims incurred but not reported ("IBNR") at the consolidated statement of financial position date. The estimation of ultimate liability arising from the claims made under insurance contracts is the Group's most critical accounting estimate. The primary technique adopted by the management in estimating the cost of notified and IBNR claims, is that of using past claim settlement trends to predict future claims settlement trends.

Claims requiring court or arbitration decisions are estimated individually. Liabilities for unpaid reported claims are estimated using the input of assessments for individual cases reported to the Group and management estimates based on past claims settlement trends for the claims incurred but not reported. Independent loss adjusters normally estimate property claims. Management reviews its provisions for claims incurred and IBNR claims regularly.





5. Use of estimates and judgments (continued)

Classification of financial instruments

The Group's accounting policies provide scope for assets and liabilities to be designated at inception into different accounting categories in certain circumstances:

- (i) In classifying financial assets as "amortized cost", the Group has determined that it meets the criteria for this designation set out in accounting policy 3(b) (iii).
- (ii) In designating financial assets at fair value through other comprehensive income, the Group has determined that it has met the criteria for this designation set out in accounting policy 3(b) (iv).

Details of the Group's classification of financial assets and liabilities are given in note 3(b).

Determining fair values

The determination of fair value for financial assets and liabilities is based on quoted market price in an active market under level 1 of fair value hierarchy. The fair value of investment properties is based on accounting policy stated in note 3(h).

Contingent liability arising from litigations

Due to the nature of its operations, the Group may be involved in litigations arising in the ordinary course of business. Provision for contingent liabilities arising from litigations is based on the probability of outflow of economic resources and reliability of estimating such outflow. Such matters are subject to many uncertainties and the outcome of individual matters is not predictable with any reasonable assurance.

Valuation of unquoted equity investments

Valuation of unquoted equity investments is normally based on recent market transactions on an arm's length basis, fair value of another instrument that is substantially the same, expected cash flows discounted at current rates for similar instruments or other valuation models. In the absence of an active market for these investments or any recent transactions that could provide evidence of the current fair value, these investments are carried at cost less recognized impairment losses, if any. Management believes that the carrying values of these unquoted equity investments are not materially different from their fair values.

Impairment of investments at amortized cost

The Group evaluates impairment on investments at amortized cost on an ongoing basis and a comprehensive review on a quarterly basis to assess whether an impairment charge should be recognized in the consolidated income statement. In particular, considerable judgment by management is required in the estimation of the amount and timing of future cash flows when determining the level of impairment charge required. In estimating these cash flows, management makes judgments about counterparty's financial situation and other means of settlement and the net realizable value of any underlying collateral. Such estimates are based on assumptions about several factors involving varying degrees of judgment and uncertainty, and actual results may differ resulting in future changes to such impairment charges.

Notes to the consolidated financial statements

5. Use of estimates and judgments (continued)

Impairment of insurance receivables

An estimate of the collectible amount of insurance receivables is made when collection of the full amount is no longer probable. This determination of whether the insurance receivables are impaired, entails the Group evaluating the credit and liquidity position of the policyholders and the insurance and reinsurance companies, historical recovery rates including detailed investigations carried out during 2011 and feedback received from the legal department. The difference between the estimated collectible amount and the book amount is recognized as an expense in the profit or loss. Any difference between the amounts actually collected in the future periods and the amounts expected will be recognized in the profit or loss at the time of collection. Provision made for the doubtful debts on insurance receivables at 31 December 2011 was AED 54,502 thousand (2010: AED 39,837 thousand).

Liability adequacy test

At each consolidated statement of financial position date, liability adequacy tests are performed to ensure the adequacy of insurance contract liabilities. The Group makes use of the best estimates of future contractual cash flows and claims handling and administration expenses, as well as investment income from the assets backing such liabilities in evaluating the adequacy of the liability. Any deficiency is immediately charged to the profit or loss.

Fair value of land held as investment property

The best evidence of fair value is current prices in an active market for similar lease and other contracts. In the absence of such information, the Group determined the amount within a range of reasonable fair value estimates. In making its judgment, the Group considered recent prices of similar properties in the same location and similar conditions, with adjustments to reflect any changes in the nature, location or economic conditions since the date of the transactions that occurred at those prices. Such estimation is based on certain assumptions, which are subject to uncertainty and might materially differ from the actual results.

6. Financial assets and liabilities

Fair value of financial instruments

All financial assets and liabilities are measured at amortized cost except for trading and non-trading investments which are measured at fair value by reference to published price quotations in an active market or from prices quoted by counterparties or through use of valuation techniques such as discounted cash flow method.

Fair value is the amount for which an asset could be exchanged, or a liability settled, between knowledgeable willing parties in an arm's length transaction. Consequently, differences can arise between book values and the fair value estimates. Underlying the definition of fair value is the presumption that the Group is a going concern without any intention or requirement to materially curtail the scale of its operation or to undertake a transaction on adverse terms.

The Group measures fair values using the following fair value hierarchy that reflects the significance of the inputs used in making the measurements:

- Level 1: Quoted prices (unadjusted) in active markets for identical assets or liabilities
- Level 2: Inputs other than quoted prices included within Level 1 that are observable for the asset or liability, either directly (i.e., as prices) or indirectly (i.e., derived from prices)
- Level 3: Inputs for the asset or liability that are not based on observable market data (unobservable inputs)



6. Financial assets and liabilities (continued)

Fair value of financial instruments (continued)

Valuation techniques include net present value and discounted cash flow models, comparison to similar instruments for which market observable prices exist and other valuation models. Assumptions and inputs used in valuation techniques include risk-free and benchmark interest rates, credit spreads and other inputs used in estimating discount rates, bond and equity prices, foreign currency exchange rates, equity and equity index prices and correlations. The objective of valuation techniques is to arrive at a fair value determination that reflects the price of the financial instrument at the reporting date that would have been determined by market participants acting at arm's length.

The fair values of cash and cash equivalent and statutory deposit which are predominantly short term in tenure and issued at market rates, are considered to reasonably approximate their book value.

Reconciliation of level 3

Net investments of AED 5.03 million [2010: (AED 10.28) million] were addition/(disposed) during the year, during the year investments' revaluation gain/(loss) was recorded through other comprehensive income for AED 8.19 million [2010: (AED 2.2) million].

Fair value hierarchy

The table below analyzes financial instruments measured at fair value at the end of the reporting period, by the level in the fair value hierarchy into which the fair value measurement is categorized:

	Level 1 AED'000	Level 2 AED'000	Level 3 AED'000	Total AED'000
31 December 2011				
Investments at fair value through profit or loss	1,861	-	6,547	8,408
Investment at fair value through OCI	350,391		66,179	416,570
	352,252	-	72,726	424,978
31 December 2010				
Investments at fair value through profit				
or loss	1,805	27,542	2,792	32,139
Investment at fair value through OCI	397,382		56,713	454,095
	399,187	27,542	59,505	486,234

Notes to the consolidated financial statements

7. Trade and other receivables

	2011	2010
	AED'000	AED'000
Trade receivables	857,140	627,045
Less: allowance for doubtful debts	(54,502)	(39,837)
Net trade receivables	802,638	587,208
Interest receivable	4,445	3,629
Other receivables	81,117	91,882
	888,200	682,719

The average credit period on sale of services is 120 days. No interest is charged on trade and other receivables. Trade receivables are provided for, after considering claims payable to policyholders (debtors are provided for based on the net exposure to the Group).

Before accepting any new customer, the Group assesses the potential customer's credit quality and defines credit limits by customer. In determining the recoverability of a trade receivable, the Group considers any change in the credit quality of the trade receivable from the date credit was initially granted up to the reporting date.

Included in the Group's trade receivable balances are debtors amounting to AED 227 million (2010: AED 115 million) which are past due at the reporting date for which the Group has not made a provision as there has not been a significant change in credit quality and the amounts are still considered recoverable.

Ageing of trade receivables and due from related parties are as follows:

	2011	2010
	AED'000	AED'000
Not past due	575,560	472,126
•		
Past due but not impaired		
121 to 365 days	198,372	96,071
More than 1 year but less than 2 years	23,948	2,107
More than 2 years but less than 3 years	1,156	7,141
More than 3 years	3,602	9,763
,		
	227,078	115,082
Past due and impaired		
0 to 120 days	449	-
121 to 365 days	1,116	1,285
More than 1 year but less than 2 years	4,123	712
More than 2 years but less than 3 years	3,371	3,921
More than 3 years	45,443	33,919
,		
	54,502	39,837
Total due	857,140	627,045
Total dae		



7. Trade and other receivables (continued)

The Group does not have any past history of significant defaults of balances due from related parties and other receivables since the majority of the counter-parties are parties owned by the shareholders.

Movement in the allowance for doubtful debts:

	2011	2010
	AED'000	AED'000
Balance at the beginning of the year	39,837	29,726
Impairment losses recognized on receivables	14,665	10,111
Balance at the end of the year	54,502	39,837
,		

8. Insurance contract liabilities and reinsurance contract assets

	2011 AED'000	2010 AED'000
Insurance contract liabilities		
Outstanding claims	220,644	330,434
Claims incurred but not reported	41,362	50,106
Unearned premiums	937,494	717,820
	1,199,500	1,098,360
Reinsurance contract assets		
Outstanding claims	86,741	218,678
Claims incurred but not reported	14,549	25,953
Unearned premiums	455,487	424,851
	556,777	669,482
Insurance liabilities - net		
Outstanding claims	133,903	111,756
Claims incurred but not reported	26,813	24,153
Unearned premiums	482,007	292,969
	642,723	428,878

Notes to the consolidated financial statements

8. Insurance contract liabilities and reinsurance contract assets (continued)

Movement in the insurance contract liabilities and reinsurance contract assets during the year was as follows:

	31 December 2011		31 December 2010			
	Gross	Reinsurance	Net	Gross I	Reinsurance	Net
	AED'000	AED'000	AED'000	AED'000	AED'000	AED'000
Claims						
Outstanding claims	330,434	218,678	111,756	448,534	350,239	98,295
Incurred but not reported	50,106	25,953	24,153	44,853	35,024	9,829
Total at 1 January	380,540	244,631	135,909	493,387	385,263	108,124
Claims settled	(914,845)	(246,960)	(667,885)	(838,171)	(369,987)	(468,184)
Increase in liabilities	796,311	103,619	692,692	725,324	229,355	495,969
Total at 31 December	262,006	101,290	160,716	380,540	244,631	135,909
Outstanding claims	220,644	86,741	133,903	330,434	218,678	111,756
Incurred but not reported	41,362	14,549	26,813	50,106	25,953	24,153
Total at 31 December	262,006	101,290	160,716	380,540	244,631	135,909
Unearned premium						
Total at 1 January	717,820	424,851	292,969	625,667	377,668	247,999
Increase during the year	937,494	455,487	482,007	717,820	424,851	292,969
Release during the year	(717,820)	(424,851)	(292,969)	(625,667)	(377,668)	(247,999)
Net increase during the year	219,674	30,636	189,038	92,153	47,183	44,970
Total at 31 December	937,494	455,487	482,007	717,820	424,851	292,969

9. Statutory deposit

In accordance with the requirements of Federal Law No. (9) of 1984 (as amended), covering insurance companies and agencies, the Group maintains a bank deposit of AED 10,000,000 (2010 - AED 10,000,000) which cannot be utilized without the consent of the UAE Ministry of Economy and Commerce.



10. Investment in joint venture

	2011	2010
	AED'000	AED'000
Cost of investment	2,204	2,204
Share in post acquisition reserve	-	-
Balance as at 31 December	2,204	2,204

There is no change in the share in post acquisition reserves during the period presented. All losses of joint venture have been shared by both the venturers.

11. Investments

	2011	2010
	AED'000	AED'000
Investments at fair value through other comprehensive income	416,570	454,095
Investments at amortized cost	152,499	105,282
Investment at fair value through profit or loss	8,408	32,139
Investments at 31 December	577,477	591,516
	2011	2010
	AED'000	AED'000
Available-for-sale investments		
Fair value at 1 January	-	491,797
Additions during the year	-	167,408
Disposals during the year	-	(77,994)
(Decrease)/increase in fair value	-	(16,035)
Exchange rate movement	-	2
Fair value at 30 December	-	565,178
Reclassification Adjustment as at 30 December 2010		
Transfer to investments at fair value through		(45.4.005)
other comprehensive income ('OCI')	-	(454,095)
Transfer to fair value through profit and loss investments	-	(4,597)
Transfer to investments at amortized cost	-	(106,486)
Fair value 31 December 2010	-	-

Notes to the consolidated financial statements

11. Investments (continued)

	2011 AED'000	2010 AED'000
Investments at fair value through other comprehensive income		
Fair value at 1 January	454,095	_
Additions during the year	85,108	_
Disposals during the year	(75,026)	-
Net decrease in fair value	(47,607)	
	416,570	
Transfer from available-for-sale investment	-	454,095
Fair value 31 December 2011	416,570	454,095
	2011	2010
	AED'000	AED'000
Investment at amortized cost		
Opening balance at 1 January	105,282	-
Additions during the year	123,976	-
Disposals during the year	(77,385)	-
Net amortization income	626	
	152,499	-
Transfer from available-for-sale investment	-	106,486
Change in the value of investment		(1,204)
Closing balance as at 31 December	152,499	105,282
	2011	2010
	AED'000	AED'000
Investments at fair value through profit and loss	00.400	
Fair value at 1 January	32,139	52,370
Additions during the year	7,284	(22.200)
Disposals during the year Net decrease in fair value	(27,175) (3,840)	(23,208)
ivel decrease III fall value	(3,040)	(1,620)
	8,408	27,542
Transfer from available-for-sale investment	-	4,597
Fair value as at 31 December	8,408	32,139



12. Investment properties

Abu Dhabi Head Office building(i) AED'000	Al Ain building(ii) AED'000	Sharjah building(iii) AED'000	Al Raha Beach land(iv) AED'000	Total AED'000
172,000	12,000	35,500	197,300	416,800
-	-	-	-	-
3,000	(1,000)	(3,500)	(21,800)	(23,300)
175,000	11,000	32,000	175,500	393,500
-	-	-	62,193	62,193
5,000	-	(2,000)	(15,500)	(12,500)
(21,600)				(21,600)
158,400	11,000	30,000	222,193	421,593
	Head Office building(i) AED'000 172,000 3,000 175,000 5,000 (21,600)	Head Office building(i) AED'000 172,000 12,000	Head Office building(i) AED'000 AI Ain building(ii) AED'000 Sharjah building(iii) AED'000 172,000 12,000 35,500 - - - 3,000 (1,000) (3,500) 175,000 11,000 32,000 - - - 5,000 - (2,000) (21,600) - -	Head Office building(i) AED'000 Al Ain building(ii) AED'000 Sharjah building(iii) AED'000 Al Raha building(iii) AED'000 172,000 12,000 35,500 197,300 - - - - 3,000 (1,000) (3,500) (21,800) 175,000 11,000 32,000 175,500 - - 62,193 5,000 - (2,000) (15,500) (21,600) - - -

(i) Abu Dhabi Head Office Building

The construction of this building which comprises 14 floors was completed in 1980. The fair value of the property is based on an open market valuation carried out by an independent valuer. Owner occupancy of the building is 36% as at 31 December 2011 which has been transferred to property and equipment.

(ii) Al Ain Building

The construction of this 6-story building was completed in 2003. The entire building is available for letting to third parties. The fair value of the property is based on the open market valuation carried out by an independent valuer.

(iii) Sharjah Building

This 16-story building was purchased during 1993. The entire building is available for letting to third parties. The fair value of the property is based on the open market valuation carried out by an independent valuer.

(iv) Al Raha Reach Land

75

In 2007, the Group purchased 2 plots of land at Al Raha Beach in Abu Dhabi City. The fair value of the property is based on the open market valuation carried out by an independent valuer. Additions during the year represent construction cost at Al Raha Beach Land.

All investment properties are located in the United Arab Emirates.

Notes to the consolidated financial statements

13. Property and equipment

Property and equipment consist of the Group's building, furniture and fixtures, office equipment and motor vehicles. Cost and accumulated depreciation accounts are aggregated as follows:

	Building AED'000	Furniture and fixture AED'000	Office equipment AED'000	Motor vehicles AED'000	Total AED'000
Cost					
At 1 January 2011	2,495	34,231	8,859	595	46,180
Additions	-	3,401	4,598	-	7,999
Disposals	-	(279)	(425)	(7)	(711)
Transfer from investment properties	21,600	-	-	-	21,600
At 31 December 2011	24,095	37,353	13,032	588	75,068
At 1 January 2010	2,495	9,804	6,557	1,246	20,102
Additions	-	27,483	2,302	26	29,811
Disposals	-	(3,056)	-	(677)	(3,733)
At 31 December 2010	2,495	34,231	8,859	595	46,180
Depreciation					
At 1 January 2011	333	6,420	4,048	529	11,330
Charge for the year	166	5,429	2,146	16	7,757
Disposals	-	(226)	(415)	(2)	(643)
At 31 December 2011	499	11,623	5,779	543	18,444
At 1 January 2010	250	5,798	3,373	1,195	10,616
Charge for the year	83	3,472	675	11	4,241
Disposals	-	(2,850)	-	(677)	(3,527)
At 31 December 2010	333	6,420	4,048	529	11,330
Carrying amounts					
At 31 December 2011	23,596	25,730	7,253	45	56,624
At 31 December 2010	2,162	27,811	4,811	66	34,850



Notes to the consolidated financial statements

14. Share capital

	2011	2010
	AED'000	AED'000
Authorized:		
375,000,000 ordinary shares of AED 1 each		
(2010 – 375,000,000 ordinary shares of AED 1 each)	375,000	375,000
Issued and fully paid:		
375,000,000 ordinary shares of AED 1 each		
(2010 – 375,000,000 ordinary shares of AED 1 each)	375,000	375,000

15. Legal reserve

In accordance with the UAE Federal Law No. (8) of 1984 (as amended) concerning Commercial Companies and the Group's Articles of Association, 10% of net profit is to be transferred to a non-distributable legal reserve until the balance of the legal reserve equals 50% of the Group's paid up share capital. This reserve is not available for dividend distribution. Since the Group reached the 50% limit, no transfer has been made during this year.

16. General reserve

Transfers to and from the general reserve are made at the discretion of the Board of Directors and the approval of the General Assembly. This reserve may be used for such purposes as the Directors deem fit.

17. Retained earnings

The Board of Directors propose, subject to the approval of the Annual Ordinary General Assembly, a cash dividend in respect of the year 2011 of AED 0.35 per share at 35% of par value (2010 of AED 0.35 per share at 35% of par value).

18. Provision for staff end of service benefits

	2011	2010
	AED'000	AED'000
Balance at the beginning of the year	26,778	26,220
Charge for the year	3,726	10,261
Paid during the year	(1,023)	(9,703)
Balance at the end of the year	29,481	26,778

Notes to the consolidated financial statements

19. Trade and other payables

	2011	2010
	AED'000	AED'000
Trade accounts payable	374,521	317,620
Accrued expenses	14,257	22,415
Deferred income	3,066	4,632
Other accounts payable	24,496	38,301
	416,340	382,968
	<u> </u>	

20. Loans from financial institutions

	2011 AED'000	2010 AED'000
Loan from a related party		36,730

The loan carries interest at 3 months LIBOR plus a margin of 2.50% per annum and maturity is on or before 10 November 2011.

21. Net investment and other income

	2011 AED'000	2010 AED'000
Decrease in fair value of investment properties	(12,500)	(23,300)
Dividend income	12,598	11,836
Net rental income	10,169	15,912
Unrealized loss on revaluation of held-for- trading investments		(1,620)
Realized gain on disposal of available-for-sale and held-for- trading investments	-	11,323
Unrealized loss on revaluation of investment at fair value through profit and loss account	(3,840)	_
Realized loss on disposal of investment at fair value through profit and loss account	(112)	_
Other income	1,246	1,163
	7,561	15,314

22. General and administrative expenses

	2011	2010
	AED'000	AED'000
Salaries and other benefits	120,739	100,472
Depreciation charge	7,757	4,241
Advertisement	6,776	3,124
Rental expense	7,629	6,640
Stationary and telecommunication	4,291	3,106
Bad debt expense	14,665	10,111
Others	12,348	18,272
	174,205	145,966

23. Basic and diluted earnings per ordinary share

Earnings per ordinary share are calculated by dividing the net profit for the year by the weighted average number of shares outstanding during the year as follows:

	2011 AED'000	2010 AED'000
Net profit for the year	158,157	142,400
Ordinary shares in issue throughout the year	375,000	375,000
Basic and diluted earnings per share (AED)	0.42	0.38

The Group has not issued any instrument which would have an impact on earnings per share when exercised.

Notes to the consolidated financial statements

24. Related parties

Identity of related parties

Related parties comprise major shareholders, directors, key management and those entities in which they have the ability to control or exercise significant influence in financial and operational decisions. The Group maintains significant balances with these related parties which arise from commercial transactions as follows:

Ralance

Balances with related parties at the reporting date are shown below:

	Directors and key management 31 December 2011 AED'000	Major shareholder 31 December 2011 AED'000	Others 31 December 2011 AED'000	Total 31 December 2011 AED'000	Total 31 December 2010 AED'000
Trade and other receivables	743	49	45,127	45,919	32,191
Trade and other payables	-	101	2,976	3,077	6,219
Cash and bank balances		-	586,733	586,733	739,586
Loan from related party	-	-	-	-	36,730
Investments		-	51,514	51,514	52,098
Investment in joint venture			2,204	2,204	2,204
Statutory deposits	-	-	10,000	10,000	10,000
Insurance contract liabilities	163	897	54,213	55,273	55,835

Others comprise companies controlled by the Directors and other key management personnel.

 $_{
m O}$

24. Related parties (continued)

Transactions

Transactions carried out during the reporting period with related parties are shown below:

	Directors and key management 2011 AED'000	Major shareholder 2011 AED'000	Others 2011 AED'000	Total 2011 AED'000	Total 2010 AED'000
Premium written	362	2,082	137,037	139,481	131,967
Claims incurred	411	1,893	38,466	40,770	80,434
Dividend income	-	-	1,223	1,223	199
Interest income	-	-	26,876	26,876	30,424
Interest expense	-	-	-	-	160
Commission income	-	-	818	818	359
Commission expense	-	-	4,595	4,595	1,116

No allowances for impairment have been recognized against trade and other receivables extended to related parties or contingent liabilities issued in favor of related parties during the year 2011 (year ended 31 December 2010: AED nil).

Transactions with key management personnel

Key management compensation is as shown below:

	31 December 2011 AED'000	31 December 2010 AED'000
Salaries and short-term benefits Staff end of service benefits Directors' remuneration	18,227 539 6,400	14,445 605 4,600
	25,166	19,650

Notes to the consolidated financial statements

25. Cash and cash equivalents

Cash and cash equivalents at the end of the year as shown in the consolidated cash flow statement can be reconciled to the related items in the consolidated statement of financial position as follows:

	2011	2010
	AED'000	AED'000
Cash in hand	72	62
Cash/call/current accounts at local UAE banks	1,156,685	1,211,914
	1,156,757	1,211,976
Less: Deposits with original maturities of		
greater than three months	(986,821)	(1,017,233)
Cash and cash equivalents	169,936	194,743

Fixed deposits and call accounts with banks carry interest rates of 1.6% - 4% (2010: 0.25% - 5.21%) per annum.

26. Segment information

The Group is organized into two main business segments:

Underwriting of marine insurance business – incorporating all classes of general insurance including marine cargo hull and aviation.

Underwriting of non-marine insurance business – incorporating all classes of insurance including fire, engineering, general accident, motor and medical.

Assets and liabilities of the Group are commonly used across the segments. There were no transactions between the segments.



26. Segment information (continued)

	2011 AED'000	2010 AED'000	2011 AED'000	2010 AED'000	2011 AED'000	2010 AED'000
	Marine			Marine		tal
Gross written premium	455,081	454,825	1,610,760	1,315,372	2,065,841	1,770,197
Less: Reinsurance premium ceded	(382,478)	(411,114)	(550,621)	(631,485)	(933,099)	(1,042,599)
premam cedea						
Net written premium	72,603	43,711	1,060,139	683,887	1,132,742	727,598
Net change in unearned premium reserves	(17,318)	(4,783)	(171,720)	(40,187)	(189,038)	(44,970)
Net premium earned	55,285	38,928	888,419	643,700	943,704	682,628
Gross claims paid	(43,183)	(143,042)	(871,662)	(695,129)	(914,845)	(838,171)
Less: Reinsurance share of claims paid	29,137	126,651	217,823	243,336	246,960	369,987
Net claims paid	(14,046)	(16,391)	(653,839)	(451,793)	(667,885)	(468,184)
Net change in Outstanding claims and IBNR	6,400	(2,004)	(31,207)	(25,781)	(24,807)	(27,785)
Net claims incurred	(7,646)	(18,395)	(685,046)	(477,574)	(692,692)	(495,969)
Gross commission income	24,127	25,805	60,573	83,738	84,700	109,543
Less: Commission expenses incurred	(7,614)	(7,292)	(58,421)	(65,488)	(66,035)	(72,780)
Net commissions income	16,513	18,513	2,152	18,250	18,665	36,763
Other underwriting income	7,110	3,446	17,680	6,537	24,790	9,983
Less: Other underwriting expenses	(3,502)	(2,706)	(16,171)	(8,963)	(19,673)	(11,669)
Net Other underwriting income	3,608	740	1,509	(2,426)	5,117	(1,686)
Net underwriting income	67,760	39,786	207,034	181,950	274,794	221,736
Net investment and other income Finance income					7,561 50,007	15,314 51,316
General and administrative expenses					(174,205)	(145,966)
Net profit for the year					158,157	142,400

Notes to the consolidated financial statements

27. Contingent liabilities and commitments

	2011 AED'000	2010 AED'000
Bank guarantees	64,641	34,418
Letters of credit	41	99

The above bank guarantees and letters of credit were issued in the normal course of business.

28. Comparative figures

Certain comparative figures have been reclassified to confirm the presentation for the current year consolidated financial statements. Such reclassification neither has any impact on the income and expenses nor on the assets and liabilities for the previous year.



Abu Dhabi National Insurance Company (ADNIC)

Locations

Head Office

ADNIC Corporate Headquarters P.O. Box: 839 - Abu Dhabi Tel: 02 4080100 Fax: 02 6268600 Toll Free: 800-8040 Email: adnic@adnic.ae Website: www.adnic.ae

Al Ain Branch

H.E. Khalaf Bin Ahmad Al-Otaibah Building Sheikh Zayed Street (Main Street) P.O. Box: 1407 - Al Ain Tel: 03 7641834 Fax: 03 7663147

Dubai Branches

Deira Branch

Doha Centre, Al Maktoum Street P.O. Box: 11236 – Deira Tel: 04 2222223 Fax: 04 2235672

Sheikh Zayed Road Branch P.O. Box: 118658 Tel: 04 5154800 Fax: 04 3306751

Sharjah Branches

Sarah Shopping Centre, Al Borj Street P.O. Box: 3674 - Sharjah Tel: 06 5683743 Fax: 06 5682713

Satellite Offices

Abu Dhabi Office

Abu Dhabi Traffic Police - Vehicle Test Section Tel: 02 4448611 Fax: 02 4447872

Mussafah Office

No. M42, Mussafah Industrial Area, Heavy Vehicle Registration Office, Abu Dhabi Traffic Department Tel: 02 5511382 Fax: 02 5511382

Samha Traffic Office

Samha ADNOC Station Tel: 02 5620162 Fax: 02 5620162

Madinat Zayed Office

Abu Dhabi Traffic Police - Heavy Vehicle Registration Office Tel: 02 8841577 Fax: 02 8841577

Ruwais Office

Ruwais City - Main ADNOC Station Tel: 02 8772123 Fax: 02 8772123

Al Ain Office

Al Ain Traffic Police Department - Zakher Tel: 03 7828666 Fax: 03 7663147

Mizyad Office

Abu Dhabi Traffic Police Department -Vehicle Test Section Tel: 03 7824250 Fax: 03 7663147

Ghuwaifat Border Office

Tel: 02 8723080/02 8723287 Fax: 02 8723492

Khalifa City Office

C9, Ground Floor, Etihad Plaza Complex Tel: 02 4080547/02 5568048 Fax: 02 556769